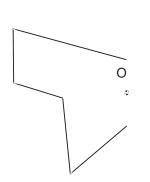


Example 3 The following figure represents half of a point symmetric figure that has the point O as the point of symmetry. Draw the remaining half. Remember the properties of line symmetry.

	 The straight line that connects two corresponding points passes through the point of symmetry. The point of symmetry is the middle of the line. 				
I. Measure the length between each point and the line of the symmetry.	2. Plot the corresponding points and connect them.3. Connect all the points and extend sides to draw the remaining half.				

3 The following figure represents half of a point symmetric figure that has the point O as the point of symmetry. Draw the remaining half.

	C)		



3 - 5	Symmetric Figu Poly	res /gons and Sy	mmetry			
	ook at the follow lowing questions.	• •	s and answer the			
			ametric figures and metric figures how			
many lines of s	ymmetry does ea	ch have? of symmetry is the mide	dle of the line.			
	Line symmetry	Number of lines of symmetry	Point symmetry			
Parallelogram	×	0	0			
Rectangle	0	2	0			
Square	0	4	0			
Rhombus	0	2				
	 Draw the point of symmetry on each point symmetric figure. The point of symmetry on each point symmetric figure. 					
1 Look at the fol		nd answer the follo				

Write O and \times in the table to separate line symmetric figures and point symmetric figures. In addition, for line symmetric figures how many lines of symmetry does each have?

	Number of lines of symmetry	Point symmetry
Right triangle		
Equilateral triangle		
Isosceles triangle		

20

2 Investigate the following regular polygons and answer the following questions.

Write \bigcirc and \times in the table to separate line symmetric figures and point symmetric figures. In addition, for line symmetric figures, how many lines

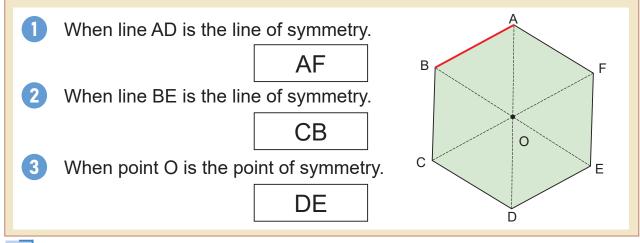
of symmetry does each have?

Are there any findings on number of lines of symmetry and sides?


				n (îşî
	Line symmetry	Number of lines of symmetry	Point symmetry	
Pentagon				
Hexagon				
Heptagon				
Octagon				

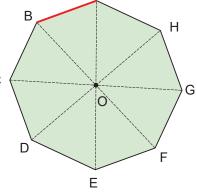
Draw the point of symmetry on each point symmetric figure.

A hexagon is a line symmetric figure as well as a point Example 2 symmetric figure. What are the corresponding sides to side AB with the following conditions?



3 An octagon is a line symmetric figure as well as a point symmetric figure. What are the corresponding sides to side AB with the following conditions?





line and both sides overlap exactly. The folding line is called the axis of symmetry or A figure has if the figure matches the original of when it is rotated 180° with respect to a central point. This central point called the or centre of symmetry. Find the line symmetric figures and point symmetric figures from the figures below. A B C D Line symmetry Point symmetry The figure on the right is a line symmetric figure. Answer the following questions. What is the name of line xy ? Find the corresponding points to the following points. Point B Point D y Find the corresponding sides to the following sides. Side BC Side CD	3 - 6	Review
line and both sides overlap exactly. The folding line is called the axis of symmetry or A figure has if the figure matches the original or when it is rotated 180° with respect to a central point. This central point called the or centre of symmetry. Find the line symmetric figures and point symmetric figures from the figures below. A B C D Line symmetry Point symmetry The figure on the right is a line symmetric figure. Answer the following questions. What is the name of line xy ? Find the corresponding points to the following points. Point B Point D Find the corresponding sides to the following sides. Side BC Side CD	Fill in the blanks	s with words.
 symmetry or A figure has if the figure matches the original of when it is rotated 180° with respect to a central point. This central point called the or centre of symmetry. Find the line symmetric figures and point symmetric figures from t figures below. A B C D Line symmetry Point symmetry The figure on the right is a line symmetric figure. Answer the following questions. What is the name of line xy? B	1 A figure has	when it can be folded along a straigh
 2 A figure has if the figure matches the original of when it is rotated 180° with respect to a central point. This central point called the or centre of symmetry. 2 Find the line symmetric figures and point symmetric figures from t figures below. A B C D Line symmetry Point symmetry 3 The figure on the right is a line symmetric figure. Answer the following questions. 1 What is the name of line xy? B C F 2 Find the corresponding points to the following points y 3 Find the corresponding sides to the following sides Side BC Side CD 	line and both sides	s overlap exactly. The folding line is called the axis of
when it is rotated 180° with respect to a central point. This central point called the or centre of symmetry. 2 Find the line symmetric figures and point symmetric figures from t figures below. A B C D A B C D Image: Comparison of the comparison of the corresponding points to the following points. Point B Point D y 3 Find the corresponding sides to the following sides. Side BC Side CD Side CD	symmetry or	
 called the or centre of symmetry. 2 Find the line symmetric figures and point symmetric figures from t figures below. A B C D O O O O O O O O O O O O O O O O O O	2 A figure has	if the figure matches the original on
 2 Find the line symmetric figures and point symmetric figures from t figures below. A B C D O O O O O O O O O O O O O O O O O O	when it is rotated	80° with respect to a central point. This central point is
figures below. A B C D A B C D C Image: C Image: C Image: C Line symmetry Point symmetry 3 The figure on the right is a line symmetric figure. Answer the following questions. Image: C Image: C Image: C Im	called the	or centre of symmetry.
 3 The figure on the right is a line symmetric figure. Answer the following questions. 1 What is the name of line xy? 2 Find the corresponding points to the following points. Point B Point D Y 3 Find the corresponding sides to the following sides. Side BC Side CD 	-	B C D
 questions. What is the name of line xy? Find the corresponding points to the following points. Point B Point D Find the corresponding sides to the following sides. Side BC Side CD 	Line symmetry	Point symmetry
 What is the name of line xy? Find the corresponding points to the following points. Point B Point D Find the corresponding sides to the following sides. Side BC Side CD 		
 Point B Point D ^y Find the corresponding sides to the following sides. Side BC Side CD ^y 		e of line xy?
3 Find the corresponding sides to the following sides. Side BC Side CD	2 Find the corresp	onding points to the following points.
Side BC Side CD	Point B	Point D ^y
	3 Find the corresp	onding sides to the following sides.
	Side BC	Side CD
4 Find the corresponding angles to angle F	4 Find the corresp	onding angles to angle F

Æ

-(

The figure on the right is a point symmetric figure. Answer the following 4 questions.

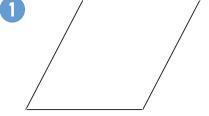


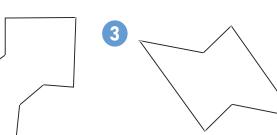
Draw in the figure the corresponding point B to point A. 2

2

The figure below is a point symmetric figure. Draw the point of 5 symmetry on the figures.

(2)







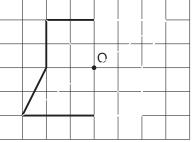
Draw the following figures.

A line symmetric figure that has the straight line xy as the line of symmetry.

	x		
/			
	y		

point () as	the	ро	int c	ot s	ym	me	etry.	
								1	

A point symmetric figure that has



7

Look at the following regular polygons and answer the following questions.





Write \bigcirc and \times in the table to separate line symmetric figures and point symmetric figures. In addition, for line symmetric figures how many lines of symmetry does each have?

	Line symmetry	Number of lines of symmetry	Point symmetry
Equilateral triangle			
Pentagon			
Hexagon			
Octagon			