





(Figure 45) Expanded pathway within the historic site (1) In front of caves 1-2 Before expansion (left) and after expansion (right)






(Figure 46) Expanded pathway within the historic site (2) In front of caves 6-11 Before expansion (left) and after after expantion (right)





(Figure 47) Expansion work of pathway within the historic site In front of caves 6-11 (above left, below left, and below right)



(Figure 48) Expanded pathway within the historic site (3) In front of cave 6-11





(Figure 49) Drainage maintenance work Above cave 16(left), drainage system carrying water from above cave 1 to side of cave 16



(Figure 50) Drainage maintenance work at cave 16 During work (left) and after completion (right)