







FACT SHEET

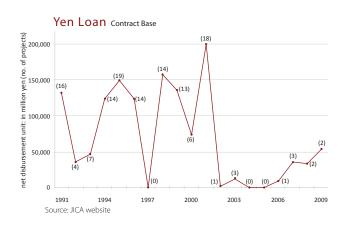
OPERATION IN 2008

| Yen Loan* | 34.14 billion yen | | |
|-------------|-------------------------|--|--|
| TCP** | 49.77 million US dollar | | |
| Grant Aid** | 13.93 million US dollar | | |

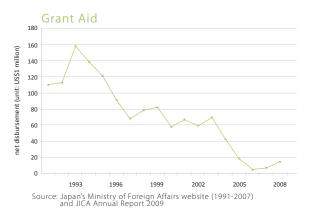
^{*} Contract Amount

Source: JICA website and JICA Annual Report 2009

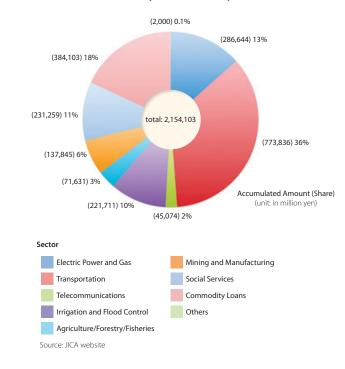
CUMULATIVE DATA



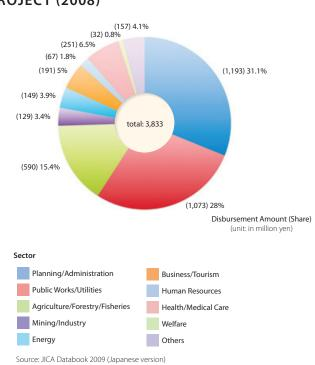




SECTORAL DISTRIBUTION OF LOAN PROJECT (1971-2009)



SECTORAL DISTRIBUTION OF TECHNICAL COOPERATION PROJECT (2008)



^{**} Disbursement Amount











NUMBER OF DISPATCHED PERSONS/MISSIONS

| | Participants | Experts | JOCVs | |
|------------------|--------------|--------------|-------|-------|
| 2008 | 2,978 | 2,978 314 10 | | 20 |
| Cumulative Total | 27,983 | 5,537 | n.a. | 1,396 |

Source: Japan's Ministry of Foreign Affairs website (1991 - 2007); JICA Annual Report 2009

DISTRIBUTION OF JOCVs BY FIELD OF SPECIALIZATION

| Total | 18 |
|------------------------------------|----|
| Rural Community Development | 10 |
| Soils & Fertilizer | 1 |
| Tissue Culture | 0 |
| Veterinary Medicine/Animal Hygiene | 2 |
| Bee Keeping | 0 |
| Rice Culture | 0 |
| Aquatic Products Processing | 0 |
| Food Processing | 1 |
| Aquaculture | 0 |
| Animal Husbandry | 4 |
| Feed & Forage Crops | 0 |
| Vegetable Growing | 0 |
| Forestry | 0 |

| Manufacturing & Maintenance | | | |
|-----------------------------------|---|--|--|
| Water Analysis | 0 | | |
| Ceramics/Chinaware | 2 | | |
| Electronic Instruments | 0 | | |
| Refrigeration and Airconditioning | 0 | | |
| Carpentry | 0 | | |
| Dyeing | 0 | | |
| Automotive | 2 | | |
| Welding | 0 | | |
| Bamboo Craft | 0 | | |
| Design | 2 | | |
| Total | 6 | | |
| iotai | 0 | | |

| Education & Information Services | | | |
|----------------------------------|---|--|--|
| Science & Math | 0 | | |
| System Engineering | 1 | | |
| Audio-Visual | 0 | | |
| Japanese Language Instruction | 1 | | |
| Environmental Education | 0 | | |
| Primary School Education | 0 | | |
| Early Childhood Education | 1 | | |
| Program Officer | 0 | | |
| Total | 3 | | |

Public Health/ Medical Service

| Total | 7 |
|-----------------------------|---|
| Nursing for disabled person | 1 |
| Social Worker | 1 |
| X-ray Technology | 0 |
| Nutrition | 0 |
| Occupational Therapy | 1 |
| Nurse | 2 |
| Public Health Nurse | 2 |

Sports

| Sports | | | |
|------------------|---|--|--|
| Track & Field | 0 | | |
| Swimming | 0 | | |
| Gymnastics | 0 | | |
| Baseball | 0 | | |
| Soccer | 0 | | |
| Youth Activities | 2 | | |
| Total | 2 | | |

Source: JICA Philippines' Activities (March 2010)

TOP 5 PARTNER COUNTRIES OF TECHNICAL COOPERATION

| | 2004 | 2005 | 2006 | 2007 | 2008 | accumulated |
|-------------|-------------|-------------|-------------|-------------|-------------|---------------|
| Indonesia | 7,987 (5.3) | 8,522 (5.5) | 7,785 (5.1) | 6,112 (4.2) | 6,252 (4.1) | 295,397 (8.0) |
| China | 5,923 (3.9) | 5,205 (3.4) | 4,324 (2.9) | 3,708 (2.5) | 3,391 (2.2) | 167,186 (4.5) |
| Viet Nam | 5,711 (3.8) | 5,661 (3.7) | 5,275 (3.5) | 5,198 (3.6) | 5,965 (4.0) | - |
| Philippines | 5,129 (3.4) | 4,272 (2.8) | 4,879 (3.2) | 4,459 (3.1) | 3,833 (2.5) | 188,488 (5.1) |
| Thailand | 4,702 (3.1) | - | - | - | - | 207,512 (5.6) |
| Cambodia | - | 4,593 (3.0) | 4,042 (2.7) | 3,784 (2.6) | 3,978 (2.6) | - |
| Malaysia | - | - | - | - | - | 108,489 (2.9) |

unit: in million yen (share:%)

Source: JICA Databook 2009 (Japanese version)

