Reality Check of the Endline Situation Survey of

CASP ASP (SOP/FSP)

in Dhading and Siraha Districts

an Addendum

Submitted to

JICA/CASP Office

Sanothimi, Bhaktapur

Submitted by

Teacher Educators' Society – Nepal

(TESON)

Kathmandu, Nepal

August 2009

Table of contents

1. The Context	1
2. Brief description of the cases	3
3. Statistics from the center	23
4. Statistics from mother schools	45
5. Name list of the children enrolled in the centers	51
6. Name list of the children enrolled in mother schools	60

1. The Context

In 2008, CASP/JICA commissioned a study to carry out a survey of the endline situation of the CASP ASP program in Dhading and Siraha districts. TESON completed the survey and submitted the final report to CASP/JICA office. While preparing the final report, some inconsistencies in the data collected from the center were noticed and variations were observed in the data given by CASP/JICA and the data collected by TESON. The inconsistencies were shared with the Social Survey Expert of CASP/JICA and we finally agreed that certain key information which are crucial to assess the outcomes of the CASP ASP implementation are to be authenticated. Also, it was reported from the earlier visit that some of the information in the data was incomplete and there was an urge to collate the data to check field reality. Thus, cross verification and triangulation of the data was deemed necessary. Consequently, a quick reality check was done to authenticate the data from Dhading and Siraha in the month of June/July 2009.

This addendum reports the findings of the realty check data recollected from the field in Dhading and Siraha.

TESON sent two experienced and qualified researchers (from among the ones who were previously involved) to the field, one in each district, and asked them to collect the statistical data from both the centers and the mother schools. Study Tool – 1 which was the SOP/FSP survey form and the Study Tool – 2 which was the mother school survey form were used in order to recollect the data. Team Leader of the study team and the Social Survey Expert (he also visited the field for a while) were in close contact with the researchers during the field work carried out for reality check. The researchers were also asked to prepare cases of each center and mention the specific information about the center, data discrepancy and any other differences noticed.

Though we agreed to visit the mother schools for data collection, we felt that visiting the center will be necessary not only to bring the complete data of the center but also verify the information collected from the mother schools. Thus, the researchers went to the centers again and collected the center level data. They then visited the mother schools in order to collect the information about the CASP ASP graduates and verify it. Therefore, the data in this addendum are divided into two sections for the sake of brevity and clarity; Center related information was designated by figure 1 in the tables and mother school related information was designated by the figure 2 in their tables. The center related data mainly from the facilitators and the school related data were collected from the head-teachers/teachers of the mother schools. After collecting the data, the respondents were asked to sign the form with a school seal of the mother schools.

During the field work, it was noticed that the record keeping system at the center level was very weak particularly in Siraha. Some of the facilitators had to recall information and data from their memory and some gave different information when asked the same questions in different times. In some centers, the researchers collected the data from the center and went to mother schools to verify the children who were said to be graduated from the center and joined mother schools. To their surprise, those children were not listed in the mother school. The researcher

then went back to the center and asked the facilitator about such stark differences. The facilitator could not give any convincing and specific answers.

Also, in mother schools, the number of CASP ASP children studying did not match with the number graduated from the centers. This happened due to the fact that children from more than one center attended the same schools. Also, the CASP ASP graduates from one center joined schools other than mother schools. Therefore, some inconsistency in the series of tables 1 and 2 might be noticed.

Compared to Siraha, Dhading was found to have maintained the record more effectively. Dhading data, therefore, appeared to be more representative of the reality than that of Siraha.

2. Brief Description of the SOP/FSP Centers as Observed by the Researchers

Description of Dhading District

In Dhading district, there were nine CASP ASP centers of which five of them SOP and four of them were FSP. In totality, the centers completed their cycle as expected by the project. However, the children's enrolment in mother school shows that many children who completed the cycle did not join the mother schools in the desired grades. Normally, it is the mother school head-teacher who makes the decisions to what grades the CASP ASP graduates get enrolled. The community members and parents said that since the FSP content is a condensed course and the class duration is also short, it is difficult to complete the entire course in the CASP ASP program and it makes children difficult to cope with the contents of the desired grades. In some SOP and FSP centers, the class ran only for 3 hours, the course could not be completed satisfactorily. Thus, schools, both mother schools and other schools, were found hesitant to enroll them in the desired grades.

Brief description of each center is described in the sections below:

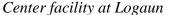
SOP - 1

Logaun, Gajuri – 6 Type of the center: SOP

Mother School: Kankalini Primary School

Facilitator: Dhan Bahadur Bhujel







Mother School: Kankalini Primary School

This center is located in a remote part of Gajuri VDC and the population in this area is mostly *janajati* with Tamang in the majority. In this center 23 children were enrolled and 22 of them completed level one and 1 child dropped out. 21 children completed level 2 and 20 of them completed level 3. Those who dropped out were of 10 years old and they left education as they felt themselves over age to attend the school with small children. Among the 20 graduates, 2 of them enrolled in grade one, 9 of them enrolled in grade two and only 9 of them joined formal school at grade four. The attendance record shows that the third year attendance is comparatively lower.

SOP - 2

Hekrang SOP Center, Jogimara – 5

Type of Center: SOP

Mother School: Malika Primary School

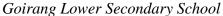
Facilitator: Samjhana Rana



SOP Center: The center has now been converted into a primary school.

Primary school building under construction.







Goirang Lower Secondary school facility

This centre located in Jogimara – 5, has now been converted into Malika Primary School. Altogether 37 children were enrolled in this center and the list of the children was sent to CASP/JICA but the facilitator received the stationery and facilities only for 25 children and since then the rest 12 children's names were deleted from the register. Out of 25 children, all completed level one but nine children dropped out from level two and only 16 children graduated from the center and all of them joined grade four in Goirang lower secondary school. Those who dropped out went to the primary school in the later year and joined the lower grades in the school.


SOP – 3

Mijargaun SOP Center, Dhusha – 5

Type of Center: SOP

Mother School: Kalika Secondary School, Vidhang

Facilitator: Chandra Kumari Shrestha



This center enrolled 23 children and 20 of them completed the cycle and joined formal school in the desired grades. They studied there for a year and 12 of them were promoted to grade five and 8 of them have repeated the class this year.

SOP - 4

Grasibas SOP Center, Dhusha

Mother School: Panchakanya Secondary School, Syadul

Facilitator: Kamala



This center enrolled 25 children and all of them completed the SOP cycle. Out of this number five of them joined formal school in grade four, 16 enrolled in grade three and 3 of them enrolled in grade two. One child did not join the school. This school is a mother school of both FSP and SOP centers. The head-teacher of this school appreciated the CASP SOP very much and he further said that children from CASP ASP have outperformed other regular children in attendance, class participation and overall personality traits.

He also mentioned the contribution of the facilitator in the CASP ASP. According to him, the performance of the facilitator who works in a very minimum wage is as good as that of the regular primary school teachers who draw their salary much higher than what the facilitator draws in a month.

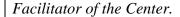
SOP - 5

Ruding SOP Center, Benighat

Mother School: Richok Iran Primary School

Facilitator: Bhawani Kandel







Rawaldanda Secondary School: though this is not a mother school children from the SOP are studying here.

The facilitator was out of the village at the time of data collection. Thus, the record was obtained from other people such as ASP monitor, Mr. Kamal Mohan Silwal, Headteacher of Rawal Danda Secondary School, Mr. Ram Bahadur Rawal and headteacher of Bageswori Secondary School, Mr. Dev Prasad Tripathi. According to them, this center enrolled 28 children and only 14 completed level one and two. Only 10 of them completed the cycle. From among the dropout children many of them enrolled in grades one, two and three when the center was converted into a primary school. Among the graduates, 8 of them enrolled in grade four in three different schools, 1 of them enrolled in grade three and the other one enrolled in grade two. As the facilitator was not available, record of other children could not be obtained.

Subedidanda FSP Center, Gajuri – 1

Type of the center: FSP

Mother School: Adarsha Higher Secondary School

Facilitator: Tej Bahadur Magarati in the beginning and later, Laxmi Upreti



The FSP center where there is a non-formal education program running at present.



The FSP center where children are attending another Non-formal Education Program.



Mother School: Adarsha Higher Secondary School



A student from this center went to Syadul and enrolled in grade six (third from the left)

This center is located in a community where dalit population is dominant and the people in this location are living a life of misery due to extreme poverty. Altogether 27 children were enrolled

in this center out of which 24 completed level one, 16 completed level two and 14 completed level three.

Among the graduates, 5 of them were admitted in grade 3, one of them in grade 4 and eight of them in grade six in Adarsha Higher secondary school (see the picture above). One of them went to Panchakanya lower secondary school (not a mother school) and studied in grade six. Whereabout of one child could not be located.

When the researcher asked why the children joined formal schools in the lower grades, the respondents gave the following answers:

- 1. The FSP curriculum is difficult
- 2. The quality of facilitator was not enough to cater their needs and the salary of the facilitator was too little to motivate her to teach
- 3. Children were restless and they were not regular in the classes

Mathillo Worbang FSP Center, Benighat – 9

Type of Center: FSP

Mother School: Orbang Primary School

Facilitator: Satyabati Pandey



Located in Benighat VDC – 9, this center enrolled 22 children and all of them completed level one. Five of them dropped out in level two and three more dropped out in level three leaving 14 to complete level three. Since the mother school i.e. Orbang Primary School, does not run class six, these children have difficulty in joining the formal schools. One child (Bhakta Bdr. Chepang) went to Lamjung and enrolled in grade six in Sailpuri Higher Secondary School whereas three children (Subba Praja, Krishna Bdr. Praja and Rim Maya Chepang) went to Chandrodaya Secondary School in middle Orbang, studied there for about a week and then they went back to Orbang primary school where they are studying in grade five now. Among other children enrolled in the same school, some of them dropped out and their whereabouts is not known.

The head-teacher was surprised to have been called his school as a mother school for an FSP center as the school does have classes only upto grade five.

Takthali FSP Center, Jogimara – 2

Type of Center: FSP

Mother School: Rastriya Lower Secondary School, Khorbhanjyang

Facilitator: Radha Kumari Dallakoti



This center enrolled 25 children in level one and all of them completed the first level. In level 2 and 3, two each dropped out and 21 children completed the cycle out of which 3 children went to grade five, 4 children went to grade four and 14 children joined mother school at grade two. Among the 14 children who enrolled in grade 2, nine of them repeated the same class. This shows that the performance of the center was not satisfactory.

The head-teacher of this mother school suggests that a careful discussion with the stakeholders and familiarization of geographical situation, social setting, family status of the community people and other cultural elements are necessary before the implementation of such programs in order to make these programs effective. He further said that though there was some discussion of this kind in the present CASP ASP, it was not sufficient and an in-depth discussion and familiarization program is necessary to develop ownership of the community at the local level.

Bungpung FSP Center, Dhusha

Mother School: Panchakanya Secondary School, Syadul

Facilitator: Sharmila Silwal



This center enrolled 30 children and 29 of them completed level 1, 25 completed level two and 22 of them completed the cycle. From the mother school record, six of them were found to have enrolled in grade six, seven enrolled in grade five and six enrolled in grade three. Three graduates did not join the formal school and the researcher could not locate the whereabouts of these children after they completed the FSP cycle.

Description of Siraha:

CASP ASP was implemented in four VDCs of Siraha district in 2062 B.S. The partner NGO was Nepal Red Cross Society. After the JICA CASP support was withdrawn, the program faced various problems such as,

- a) lack of proper monitoring and supervision
- b) variations in the distance between the centers and mother schools
- c) variations in the enrolment figures both at the centers and schools
- d) lack of attention from the DEO about the CASP ASP program
- e) lack of coordination between mother schools, and the centers
- f) lack of systematic evaluation of the students performance
- g) facilitators themselves did not have much information about the whereabouts of the children
- h) some facilitators were recruited based on the connection with the head-teachers and CMC chairs rather than their commitment and dedication to the program

Center-wise information

SOP - 1

Chhajana, Vidyanagar VDC – 6.

Type of the center: SOP

Mother School: Ram Janaki Secondary School

Facilitator: Rampari Kumari Yadav



Facilitator Rampari Kumari Yadav in the Center



Mother School: Ram Janaki Secondary School

The enrolment register shows that 37 children were enrolled in the center. It was reported during the visit that some children left the center after attending it for a few days. As the stationery materials were given to only 20 children, other children left the center as they did not

get the stationery materials. The facilitator reported that all the 20 children completed the SOP and they have been studying in the mother school. When the researcher went to the mother school with the list of children from the center, there was contradictory information. The school source said that two children i.e. Rina Thakur and Sachidra Das are studying in grade 5 this year, Sangita Kumari is in grade 3, Bimala Kumari, Bindeswor Joshi, Amar Das are studying in grade 2 and all these children have been studying in that school right from grade one and according to the school source i.e. Assistant head-teacher (the head-teacher was out of the village during the time of the visit), they did not attend the center. Thus, the list of the children given to the researchers by the facilitator was not found reliable and the school source said that there were not any children from the center in that school. It might be the case that the same children who attended the center were also enrolled in the school and their names appeared in the register of both the center and the school.

The researcher asked the facilitator to complete the form (ST - 1). While completing the form, she gave the data that 20 children completed level 1, 15 children completed level 2 and 12 children completed level 3. Thus, there was no consistency in the response of the facilitator.

Another interesting finding is that the school and the center are located in five minute distance and both the center and school did not have enough knowledge of why such center was established in a place where there was already a formal school at the reach of children.

SOP - 2

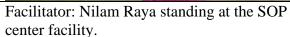
Dushad Tole, Kushaha Laxminiya VDC – 8/9

Type of Center: SOP

Mother School: Shree Janata Primary School

Facilitator: Nilam Raya







Mother school and the children playing during the break.

Altogether 24 children were enrolled in the center and all of them regularly attended the classes. According to the facilitator, only two of them did not attend the formal school after they completed the cycle. Nobody could tell the researcher where these two children went. Interestingly, in this place also the distance between the school and the center is just 5 minutes.

SOP - 3

Bodar Tole, Bariyarpatti VDC – 1

Type of Center: SOP

Mother School: Shree Janata Secondary School

Facilitator: Ranju Yadav



Facilitator Ranju Yadav standing at the center facility.



Mother School: Shree Janata Secondary School



Head-teacher of Mother school completing the data during the field visit



Children in mother school class.

The facilitator said that 21 children were enrolled in this center and all of them completed the cycle and they are now studying in the formal school.

SOP-4

Navka Tole/Bazar, Tenuwapatti VDC – 3

Type of Center: SOP

Facilitator: Rekha Kumari Mahato

Mother School: Shree Primary School, Tenuwapatti



Facilitator Rekha Kumari Mahato standing on the ground where the center was built. The building collapsed by wind during the session and the classes were run for a while in the club house which is seen at the corner.



Mother School: Shree Primary School, Tenuwapatti

The facilitator said that in the beginning 28 children were enrolled in the center but only 21 of them attended the class regularly. Thus, there was a record of these 21 children only. All 21 children completed level 1 and 20 of them completed level 2 and 3 resulting all the 20 children completing the SOP cycle. She said that she does not have exact information about most of the children who completed the cycle. Mother school source said that only a few children came and joined the school in different grades but they also do not have the whereabouts of other children who completed their education at the center.

Vidyanagar, Vidyanagar VDC – 1 & 2,

Type of Center: FSP

Mother School: Ram Janaki Secondary School

Facilitator: Amir Kala Yadav



Facilitator Amir Kala Yadav talking to the Researcher









Children at Pipalchok Primary School

The facilitator said that a total of 29 children were enrolled in the center and all of them completed level 2. However, only 23 completed the cycle and 6 of them dropped out. She also said that 14 children did not go to mother school after the completion of the third level. The researcher went to mother school and tried to find out the fact. He found that two children from the list i.e. Shivodhit Yadav and Manisha Mandal were studying in Ram Janaki school but the school said that these children did not come from the center but were transferred from

Pipalchowk Primary School. When the researcher went back to the facilitator and asked why such discrepancy was found in the information, the facilitator said that the mother school did not want to enroll the children from the center without a transfer certificate from the formal school and thus seven of the children who graduated from the center went to Pipalchowk primary school and other children did not join any formal school.

Though Pipalchowk primary school was not a mother school, the researcher went to Pipalchowk primary school and documented the information available there. He found that some children (seven) who graduated from the center were studying there in the lower than desired grades. None of the children from the center were found to have enrolled in the desired grades.

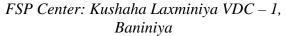
Baniniya, Kushaha Laxminiya VDC – 1.

Type of Center: FSP

Mother School: Shree Sur Lower Secondary School

Facilitator: Dharma Nath Sahani







Sur Lower Secondary School: Mother School

The facilitator said that altogether 27 children were enrolled in this center and all of them completed the cycle. Of them seven children did not attend the formal school after they completed the cycle but other children are studying in different grades in the mother school. But the mother school record shows that only 10 of them are studying there.

The distance between the center and mother school is 15 minutes but interestingly there is another school in the same area at the distance of 5 minutes walk (Shree Primary School) where classes run upto grade seven, but this is not the mother school.

In the then FSP center, there is now a private tuition center where Dharma Nath Sahani teaches children as a tuition class for the children of various grades.

FSP - 3

Sohapur, Tenuwapatti VDC – 8

Type of Center: FSP

Mother School: Shree Primary School, Sohapur

Facilitator: Dev Kumari Yadav



School classroom where the FSP class was conducted.



Head-teacher of Mother School talking to the Researcher.

This center is located in the school premises. The facilitator is the daughter of the head-teacher of the mother school. The enrolment record shows that altogether 32 children were enrolled in the center and according to the facilitator, all of them completed level 1. Out of 32 children in level 2, 28 completed the level and four of them dropped out. Two children died during the program. Altogether 21 children completed the cycle. Out of this number, 18 are now studying in grade five. The facilitator is now living in Kathmandu and the headteacher of the mother school said that the children who completed the cycle joined mother school only after two years. This is very interesting to hear that why all the children who completed the cycle waited for two years to join the mother school.


The school does not have any record of these children and there is a lot of inconsistency in the response of the head-teacher and the facilitator. Since the school and the center are the same, there are problems with the records and it is very difficult to find out what exactly happened there.

Baluwa, Bariyarpatti VDC – 7

Type of Center: FSP

Mother School: Shree Janata Secondary School

Facilitator: Arabinda Yadav



The facilitator has gone abroad and nobody else has the record of the center at present. The CMC chair and head-teacher said that 32 children got enrolled in the center and 28 completed the center and 4 of them dropped out. Though they do not have the exaxt number, they said that most of the graduates are now studying in formal school but they could not produce any official record of their status.

3. Statistics from the Centers

The tables below presents the statistical information of the CASP ASP children enrolled in the CASP ASP program. This data were obtained during the reality check in Dhading and Siraha districts by visiting the centers. TESON researchers went to the center and met with the Facilitators, CMC Chairs, EVs and Mother School Head-teachers and teachers.

Table 1.1 Distribution of CASP ASP children by center

District	Type of the	Name of the Center	Number Children	of CASP AS	SP
	Center		Boys	Girls	Total
Dhading	SOP	Lo Gaun, Gajuri VDC	10	13	23
J		Ruding, Benighat VDC	18	10	28
		Mijar Gaun, Dhusa VDC	15	8	23
		Grasibas, Dhusa VDC	12	13	25
		Hekrang, Jogimara VDC	20	17	37
		Total	75	61	136
	FSP	Subedi Danda, Gajuri VDC	20	7	27
		Mathillo Worbang, Benighat VDC	11	11	22
		Takthali, Jogimara VDC	15	10	25
		Bung Pung, Dhusa VDC	19	11	30
		Total	65	39	104
Siraha	SOP	Bodar Tole, Bariyapatti VDC - 1	10	11	21
		Dushad Tole, Kushaha Laxminiya VDC 8 and 9	5	19	24
		Navka Tole/Bazar, Tenuwapatti VDC - 3	9	12	21
		Chhajana, Vidyhanagar VDC - 6	19	18	37
		Total	43	60	103
	FSP	Balua Tole, Bariyarpatti VDC – 7	14	18	32
		Baniniya, Kushaha Laxminiya VDC – 1	22	5	27
		Sohapur, Tenuwapatti VDC - 8		32	32
		Vidhyanagar, Vidhyanagar VDC 1 &2	8	21	29
		Total	44	76	120
Dhading	SOP + FSP	Total Enrolment in CASP ASP	140	100	240
Siraha	SOP + FSP	Total Enrolment in CASP ASP	87	136	223
	Grand To	tal of CASP ASP Children	227	236	463
	Total SOP	in Dhading and Siraha	118	121	239
		in Dhading and Siraha	109	115	224
		tal of CASP ASP Children	227	236	463

Table 1.2 Age at enrolment of CASP ASP children in the center

Type of				Dhading			
the	Age in years	Boys		Gi	irls	Total	
Center		N	%	N	%	N	%
SOP	5	5	6.67	1	1.64	6	4.41
	6	8	10.67	10	16.39	18	13.24
	7	20	26.67	13	21.31	33	24.26
	8	24	32.00	20	32.79	44	32.35
	9	10	13.33	6	9.84	16	11.76
	10	5	6.67	7	11.48	12	8.82
	11	2	2.67	3	4.92	5	3.68
	12	1	1.33	1	1.64	2	1.47
	Total	75	100.00	61	100.00	136	100.00
FSP	8	11	16.92	2	5.13	13	12.50
	9	9	13.85	4	10.26	13	12.50
	10	12	18.46	4	10.26	16	15.38
	11	7	10.77	8	20.51	15	14.42
	12	9	13.85	8	20.51	17	16.35
	13	8	12.31	9	23.08	17	16.35
	14	9	13.85	3	7.69	12	11.54
	15	0	0.00	1	2.56	1	0.96
	Total	65	100.00	39	100.00	104	100.00
				Siraha			
SOP	5	2	4.65	2	3.33	4	3.88
	6	10	23.26	16	26.67	26	25.24
	7	11	25.58	15	25.00	26	25.24
	8	14	32.56	18	30.00	32	31.07
	9	4	9.30	3	5.00	7	6.80
	10	1	2.33	2	3.33	3	2.91
	11	1	2.33	3	5.00	4	3.88
	12	0	0.00	1	1.67	1	0.97
	Total	43	100.00	60	100.00	103	100.00
FSP	7	1	2.27	0	0.00	1	0.83
	8	16	36.36	14	18.42	30	25.00
	9	9	20.45	12	15.79	21	17.50
	10	8	18.18	12	15.79	20	16.67
	11	6	13.64	12	15.79	18	15.00
	12	2	4.55	9	11.84	11	9.17
	13	2	4.55	11	14.47	13	10.83
	14	0	0.00	6	7.89	6	5.00
	Total	44	100.00	<i>76</i>	100.00	120	100.00

Table 1.3 Attendance of CASP ASP children in the center by district and gender

District	Type of	Condon		Average	Average Atte	Average Attendance in Days			
	the Center	Gender	Statistics	age at enrolled	Level I	Level II	Level III		
Dhading	SOP	Boys	Mean	7.72	153.21	155.61	150.07		
			N	75	61	61	60		
			Std. Deviation	1.44	15.46	12.50	13.69		
			Minimum	5	104	109	122		
			Maximum	12	180	178	176		
			Range	7	76	69	54		
		Girls	Mean	7.95	152.58	154.75	145.43		
			N	61	55	55	54		
			Std. Deviation	1.52	15.46	14.58	18.99		
			Minimum	5	103	105	90		
			Maximum	12	179	185	170		
			Range	7	76	80	80		
		Total	Mean	7.82	152.91	155.20	147.87		
			N	136	116	116	114		
			Std. Deviation	1.48	15.37	13.47	16.51		
			Minimum	5	103	105	90		
			Maximum	12	180	185	176		
			Range	7	77	80	86		
	FSP	Boys	Mean	10.83	136.52	142.51	146.06		
			N	65	65	53	47		
			Std. Deviation	2.043	25.68	21.163	145.79		
			Minimum	8	24	102	11		
			Maximum	14	181	179	115		
			Range	6	157	77	104		
		Girls	Mean	11.54	143.13	146.28	143.81		
			N	39	39	32	26		
			Std. Deviation	1.73	20.27	18.56	34.39		
			Minimum	8	100	107	40		
			Maximum	15	178	178	198		
			Range	7	78	71	158		
		Total	Mean	11.10	139.00	143.93	144.14		
			N	104	104	85	73		

			Std. Deviation	1.95	23.91	20.19	118.77
			Minimum	8	24	102	11
			Maximum	15	181	179	115
			Range	7	157	77	104
Siraha	900	Boys	Mean	7.35	179.17	199.88	196.55
Sirana	SOP	Doys	N	43	42	34	29
			Std. Deviation	1.27	70.95	42.33	44.76
			Minimum	5	10	123	127
			Maximum	11	255	256	295
			Range	6	245	133	168
		Girls	Mean	7.45	161.70	201.54	201.43
		Gills	N	60	60	46	47
			Std. Deviation	1.501	82.620	38.536	38.070
			Minimum	5	3	126	124
			Maximum	12	260	262	258
				7			
		m . 1	Range		257	136	134
		Total	Mean	7.41	168.89	200.84	199.57
			N	103	102	80	76
			Std. Deviation	1.40	78.14	39.94	40.54
			Minimum	5	3	123	124
			Maximum	12	260	262	295
			Range	7	257	139	171
	FSP	Boys	Mean	9.36	187.43	186.95	193.79
			N	44	42	42	39
			Std. Deviation	1.49	31.97	33.76	22.58
			Minimum	7	100	102	100
			Maximum	13	210	220	211
			Range	6	110	118	111
		Girls	Mean	10.62	166.64	172.27	172.03
			N	76	74	71	66
			Std. Deviation	1.94	40.81	39.72	37.13
			Minimum	8	100	103	104
			Maximum	14	211	211	211
			Range	6	111	108	107
		Total	Mean	10.16	174.16	177.73	180.11

			N	120	116	113	105
			Std. Deviation	1.88	39.02	38.13	34.05
			Minimum	7	100	102	100
			Maximum	14	211	220	211
			Range	7	111	118	111
r	Total	Boys	Mean	8.37	183.30	192.74	194.97
			N	87	84	76	68
			Std. Deviation	1.71	54.85	38.13	33.59
			Minimum	5	10	102	100
			Maximum	13	255	256	295
			Range	8	245	154	195
		Girls	Mean	9.22	164.43	183.78	184.26
			N	136	134	117	113
			Std. Deviation	2.36	62.84	41.65	40.09
			Minimum	5	3	103	104
			Maximum	14	260	262	258
			Range	9	257	159	154
		Total	Mean	8.89	171.70	187.31	188.28
			N	223	218	193	181
			Std. Deviation	2.17	60.46	40.43	38.04
			Minimum	5	3	102	100
			Maximum	14	260	262	295
			Range	9	257	160	195

Table 1.4 Attendance of CASP ASP children in the center by caste/ethnicity and level

SOP FSP	Caste/ethnicity	Statistics	Dhading						
		SWUSTES	Average age at enrolled in years 7.50	Average attendance in level I (in days)	Average attendance in level II (in days) 161.00	Average attendance in level III(in days) 144.00			
		N	2	2	2	2			
		Std. Deviation	2.12	7.07	5.66	15.56			
		Minimum	6	160	157	133			
		Maximum	9	170	165	155			
	Janajati	Range	3	10	8	22			
	J	Mean	7.73	152.44	155.16	147.40			
		N	122	106	106	104			
		Std. Deviation	1.46	15.74	13.83	16.82			
		Minimum	5	103	105	90			
		Maximum	12	180	185	176			
	Dalits,	Range	7	77	80	86			
		Mean	8.83	156.13	154.25	154.88			
		N	12	8	8	8			
		Std. Deviation	1.34	10.07	9.82	11.91			
		Minimum	7	140	140	132			
		Maximum	11	174	171	173			
FSP	Brahmin/	Range	4	34	31	41			
	Chhetry	Mean	11.33	145.33	172.00	186.00			
		N	3	3	1	1			
		Std. Deviation	1.528	27.574					
		Minimum	10	119	172	186			
		Maximum	13	174	172	186			
	Janajati	Range	3	55	0	0			
		Mean	11.44	136.36	140.88	141.15			
		N	77	77	67	59			
		Std. Deviation	1.824	22.624	17.357	131.161			
		Minimum	8	24	102	11			
		Maximum	15	165	171	115			
	Dalits	Range	7	141	69	104			
		Mean	9.96	146.67	154.29	187.69			
		N	24	24	17	13			
		Std. Deviation	2.03	26.71	26.37	15.41			
		Minimum	8	105	110	160			
		Maximum	14	181	179	201			
		Range	6	76	69	41			

60				S	iraha	
SO P	Caste/ethnicit y		Average age at enrolled in	Average attendance in level	Average attendance	Average attendance
FSP	J	Statistics	years	I (in days)	in level II (in days)	in level III(in days)
SOP	-	Mean	6.67	229.33	231.67	213.00
	Janajati	N	6	6	6	6
		Std. Deviation	.816	4.367	1.751	37.336
		Minimum	6	222	229	137
		Maximum	8	234	233	231
		Range	2	12	4	94
		Mean	7.31	165.03	200.94	203.48
	Dalits,	N	61	60	47	46
		Std. Deviation	1.191	79.227	33.876	35.195
		Minimum	5	3	135	127
		Maximum	11	250	250	295
		Range	6	247	115	168
		Mean	7.69	165.25	193.81	188.71
	Others	N	36	36	27	24
		Std. Deviation	1.737	79.813	50.452	49.284
		Minimum	5	5	123	124
		Maximum	12	260	262	258
		Range	7	255	139	134
FSP		Mean	9.33	203.25	199.50	202.00
	Janajati	N	6	4	4	4
		Std. Deviation	1.506	4.031	7.416	4.082
		Minimum	8	199	190	199
		Maximum	12	208	208	208
		Range	4	9	18	9
	5 11.	Mean	10.21	186.38	189.00	187.92
	Dalits,	N	14	13	13	13
		Std. Deviation	1.424	35.797	31.919	32.554
		Minimum	8	104	110	104
		Maximum	13	211	211	211
		Range	5	107	101	107
		Mean	10.20	171.38	175.29	177.97
	Others	N	100	99	96	88
		Std. Deviation	1.96	39.58	39.25	34.69
		Minimum	7	100	102	100
		Maximum	14	210	220	211
		Range				

Table 1.5 Attendance of CASP ASP children by district, center and gender

Center	SOP/FS P	Gender	Statistics DHAD	Average age of the children(in years)	Average attendance in Level 1(in days)	Average attendance in Level 2(in days)	Average attendance in Level 3(in days)
Subadi Danda Caiumi		BOYS	Mean	10.00	144.45	151.36	187.90
Subedi Danda, Gajuri		ВОТЗ	N	20	20	14	10
VDC			Std. Deviation	2.026	27.194	27.963	15.438
			Minimum	8	105	110	160
	FSP		Maximum	14	181	179	201
			Range	6	76	69	41
		GIRLS	Mean	10.14	155.57	169.40	185.20
			N Std. Davidian	7	7	5	5
			Std. Deviation Minimum	1.773 8	24.323 115	8.562 156	13.719 165
			Maximum	12	178	178	198
			Range	4	63	22	33
		Total	Mean	10.04	147.33	156.11	187.00
			N	27	27	19	15
			Std. Deviation	1.931	26.488	25.449	14.447
			Minimum	8	105	110	160
			Maximum	14	181	179	201
			Range	6	76	69	41
Lo Gaun, Gajuri VDC	SOP	BOYS	Mean	7.60	167.40	166.80	133.56
			N	10	10	10	9
			Std. Deviation	1.075	8.720	8.230	9.606
			Minimum	6	147	151	122
			Maximum	10	180	178	152
			Range	4	33	27	30
		GIRLS	Mean	7.54	169.33	166.83	132.36
			N	13	12	12	11
			Std. Deviation	1.450	6.638	9.852	7.540
			Minimum	6	159	149	119
			Maximum	10	179	185	146
			Range	4	20	36	27
		Total	Mean	7.57	168.45	166.82	132.90
			N	23	22	22	20
			Std. Deviation	1.273	7.526	8.937	8.315
			Minimum	6	147	149	119
			Maximum	10	180	185	152
			Range	4	33	36	33
Mathillo Worbang,	FSP	BOYS	Mean	10.82	149.09	155.00	157.00
Benighat VDC			N	11	11	9	9
			Std. Deviation	2.089	9.449	5.523	3.775
			Minimum Maximum	8 14	132 161	147 162	152 163
			Range	6	29	15	11
		GIRLS	Mean	12.00	150.82	149.38	154.40
			N	11	11	8	5
			Std. Deviation	1.612	4.490	7.170	2.702

	T		Minimum	10	143	139	151
			Maximum	14	157	159	157
			Range	4	14	20	6
		Total	Mean	11.41	149.95	152.35	156.07
			N	22	22	17	14
			Std. Deviation	1.919	7.273	6.791	3.562
			Minimum	8	132	139	151
			Maximum	14	161	162	163
			Range	6	29	23	12
Ruding, Benighat VDC	SOP	BOYS	Mean	8.61	148.92	149.38	151.38
Truumg, 20mgmu + 20			N	18	13	13	13
			Std. Deviation	1.195	26.409	17.543	17.217
			Minimum	7	104	109	123
			Maximum	11	180	172	176
		GIDI G	Range	4	76	63	53
		GIRLS	Mean N	8.60 10	140.75	137.63	132.88
			Std. Deviation	1.838	8 22.977	23.330	8 26.931
			Minimum	6	103	105	98
			Maximum	11	174	171	163
			Range	5	71	66	65
		Total	Mean	8.61	145.81	144.90	144.33
			N	28	21	21	21
			Std. Deviation	1.423	24.895	20.233	22.727
			Minimum	6	103	105	98
			Maximum	11	180	172	176
			Range	5	77	67	78
Mijar Gaun, Dhusa	SOP	BOYS	Mean	7.07	153.53	155.27	151.20
VDC			N	15	15	15	15
			Std. Deviation	.799	9.899	11.042	12.260
			Minimum	6	132	129	123
			Maximum	8	167	168	165
			Range	2	35	39	42
		GIRLS	Mean	7.63	153.63	154.25	153.00
			N	8	8	8	8
			Std. Deviation	.744	7.405	11.336	12.895
			Minimum	6	139	128	122
			Maximum	8	162	162	162
	1		Range	2			
	1	T-4 1	_		23	34	40
		Total	Mean	7.26	153.57	154.91	151.83
			N	23	23	23	23
			Std. Deviation	.810	8.933	10.896	12.220
			Minimum	6	132	128	122
			Maximum	8	167	168	165
		<u> </u>	Range	2	35	40	43
Takthali, Jogimara VDC		BOYS	Mean	9.87	120.87	126.33	116.79
	FSP		N	15	15	15	14
			Std. Deviation	1.685	19.748	17.170	33.130
	1		Minimum	8	88	102	11
	1		Maximum	14	157	159	149
		GIRLS	Range Mean	6 11.00	69 126.20	57 135.75	138 136.43
		UIKLS	N	10	126.20	8	7
	1	1	1 * 1	10	10	0	r

		T .	Std. Deviation	1.886	26.246	24.010	22.233
			Minimum	9	100	107	109
			Maximum	15	162	165	159
			Range	6	62	58	50
		Total	Mean	10.32	123.00	129.61	123.33
			N	25	25	23	21
			Std. Deviation	1.819	22.202	19.801	30.850
			Minimum Maximum	8 15	88 162	102 165	11 159
			Range	7	74	63	148
D. D. Dlara VDC		BOYS	Mean				
Bung Pung, Dhusa VDC	FSP	ВОТЗ	N	12.47	133.26	142.93	205.57
				19	19	15	14
			Std. Deviation	1.219	28.806	12.887	263.103
			Minimum	10	24	124	77
			Maximum	14	162	165	1115
			Range	4	138	41	1038
		GIRLS	Mean	12.45	142.91	141.18	120.67
			N	11	11	11	9
			Std. Deviation	.934	10.329	14.365	37.911
			Minimum	11	129	122	40
			Maximum	14	160	163	168
			Range	3	31	41	128
		Total	Mean	12.47	136.80	142.19	172.35
			N	30	30	26	23
			Std. Deviation	1.106	23.962	13.279	207.900
			Minimum	10	24	122	40
			Maximum	14	162	165	1115
			Range	4	138	43	1075
Grasibas, Dhusa VDC		BOYS	Mean	8.58	149.58	152.17	149.33
Grasioas, Dirasa VDC	SOP		N	12	12	12	12
			Std. Deviation				
			Minimum	1.165	6.947	4.303	6.814
				7	138	147	132
			Maximum	10	160	162	159
			Range	3	22	15	27
		GIRLS	Mean	8.69	154.08	152.31	152.38
			N	13	13	13	13
			Std. Deviation	.947	5.283	3.568	3.948
			Minimum	7	147	146	147
			Maximum	10	160	157	160
			Range	3	13	11	13
		Total	Mean	8.64	151.92	152.24	150.92
			N	25	25	25	25
			Std. Deviation	1.036	6.429	3.854	5.612
			Minimum	7	138	146	132
			Maximum	10	160	162	160
			Range	3	22	162	28
Hekrang, Jogimara VDC		BOYS	Mean				
Tickrang, Joginiara VDC	SOP	5010	Ivicuit	6.95	148.91	157.00	161.27

		T	N	20	11	11	11
			Std. Deviation	1.701	8.179	11.136	5.274
			Minimum		1		
				5	137	144	147
			Maximum	12	162	175	168
			Range	7	25	31	21
		GIRLS	Mean	7.47	143.00	156.71	152.07
			N	17	14	14	14
			Std. Deviation	1.772	12.991	10.065	23.663
			Minimum	5	125	145	90
			Maximum		1		
				12	170	170	170
			Range	7	45	25	80
		Total	Mean	7.19	145.60	156.84	156.12
			N	37	25	25	25
			Std. Deviation	1.729	11.325	10.323	18.347
			Minimum	5	125	144	90
			Maximum	12	170	175	170
			Range	7	45	31	80
	_		SIRA				
Bodar Tole, Bariyarpatti	SOP	BOYS	Mean	7.30	191.22	194.40	209.70
VDC - 1			N	10	9	10	10
			Std. Deviation Minimum	1.636	9.935 179	10.405 180	30.616 185
			Maximum	6 11	205	208	295
			Range	5	26	28	110
		GIRLS	Mean	7.27	194.00	200.82	205.45
			N	11	11	11	11
			Std. Deviation	.786	8.198	14.456	10.034
			Minimum	6	182	182	200
			Maximum	8	205	236	235
		m . 1	Range	2	23	54	35
		Total	Mean N	7.29	192.75 20	197.76 21	207.48
			Std. Deviation	1.231	8.884	12.806	21.837
			Minimum	6	179	180	185
			Maximum	11	205	236	295
			Range	5	26	56	110
Dushad Tole, Kushaha		BOYS	Mean	7.40	230.20	225.40	202.80
Laxminiya VDC 8 and 9	SOP		N	5	5	5	5
•			Std. Deviation	.894	1.789	5.320	43.292
			Minimum		228	221	127
			Maximum	6			
				8	233	233	231
			Range	2	5	12	104
		GIRLS	Mean	6.53	228.32	229.74	223.42
			N	19	19	19	19
			Std. Deviation	.772	4.843	3.899	21.960
			Minimum	6	219	223	137
			Maximum	8	235	235	239
			Range				
		TP 4 1		2	16	12	102
		Total	Mean	6.71	228.71	228.83	219.13

			N	24	24	24	24
			Std. Deviation	.859	4.418	4.479	27.867
			Minimum	6	219	221	127
			Maximum				
				8	235	235	239
		0.7.70	Range	2	16	14	112
Navka Tole/Bazar, Tenuwapatti VDC - 3	SOP	BOYS	Mean N	7.89 9	133.33	135.13	141.00 8
	301		Std. Deviation	1.537	8.972	<u>8</u> 7.473	6.000
			Minimum	6	122	123	127
			Maximum	10	144	145	146
			Range	4	22	22	19
	G	IRLS	Mean N	9.08 12	141.17 12	143.33 12	145.33 12
			Std. Deviation	2.193	10.650	9.198	7.912
			Minimum	5	122	126	124
			Maximum	12	162	160	154
			Range	7	40	34	30
	To	Total	Mean	8.57	137.81	140.05	143.60
			N Std Davidian	21	21	20	20 7.366
			Std. Deviation Minimum	1.989 5	10.505 122	9.305 123	124
			Maximum	12	162	160	154
			Range	7	40	37	30
Chhajana, Vidyhanagar VDC - 6	SOP BO	BOYS	Mean	7.11	181.74	240.36	243.50
			N	19	19	11	6
			Std. Deviation	.994	97.638	15.901	3.834
			Minimum	5	10	200	239
			Maximum	8	255	256	248
			Range	3	245	56	9
	G	IRLS	Mean				
		IKLS		7.44	85.33	244.25	243.60
			N	18	18	4	5
			Std. Deviation	.922	106.983	12.500	8.264
			Minimum	5	3	235	238
			Maximum	9	260	262	258
			Range	4	257	27	20
	To	Total	Mean	7.27	134.84	241.40	243.55
			N	37	37	15	11
			Std. Deviation	.962	112.060	14.740	5.888
			Minimum	5	3	200	238
			Maximum	9	260	262	258
			Range				
	FSP BO	OYS	-	4	257	62	20
Balua Tole, Bariyarpatti VDC – 7	LSP	013	Mean	8.57	161.86	164.14	176.09
			N	14	14	14	11
			Std. Deviation	.852	45.839	48.000	36.768
			Minimum	8	100	102	100
			Maximum	10	204	220	207
			Range	2	104	118	107
	G	IRLS	Mean	8.94	169.06	173.53	177.35
			N	18	18	17	17

			Std. Deviation	1.056	42.967	40.178	40.832
			Minimum	8	100	103	104
			Maximum	11	210	208	208
			Range	3	110	105	104
		Total	Mean	8.78	165.91	169.29	176.86
		Total	N		+		
				32	32	31	28
			Std. Deviation	.975	43.666	43.381	38.589
			Minimum	8	100	102	100
			Maximum	11	210	220	208
			Range	3	110	118	108
Baniniya, Kushaha	FSP	BOYS	Mean	9.86	200.09	200.14	200.18
Laxminiya VDC – 1			N	22	22	22	22
,			Std. Deviation	1.670	5.740	6.431	6.076
			Minimum	7 13	187 210	182	185 210
			Maximum Range	6	23	210 28	25
		GIRLS	Mean	9.00	200.80	200.80	200.80
		GIRLS	N	5	5	5	5
			Std. Deviation	1.225	2.280	2.280	2.280
			Minimum	8	198	198	198
			Maximum	11	203	203	203
		TD 4 1	Range	3	5	5	5
		Total	Mean N	9.70 27	200.22	200.26	200.30 27
			Std. Deviation	1.613	5.243	5.855	5.539
			Minimum	7	187	182	185
			Maximum	13	210	210	210
			Range	6	23	28	25
Sohapur, Tenuwapatti	FSP	GIRLS	Mean	12.09	147.47	159.77	154.16
VDC - 8			N	32	32	30	25
			Std. Deviation	1.445	36.306	40.511	30.520
			Minimum	9	105	104	116
			Maximum	14	190	204	207
			Range	5	85	100	91
		Total	Mean	12.09	147.47	159.77	154.16
			N	32	32	30	25
			Std. Deviation				
			Minimum	1.445	36.306	40.511	30.520
				9	105	104	116
			Maximum	14	190	204	207
			Range	5	85	100	91
Vidhyanagar,	FSP	BOYS	Mean	9.38	200.67	191.83	202.83
Vidhyanagar VDC 1 &2			N	8	6	6	6
			Std. Deviation	1.408	5.785 190	30.564 130	6.969 190
			Minimum Maximum	12	206	211	211
			Range	4	16	81	21
		GIRLS	Mean	10.19	187.63	183.37	183.21
			N	21	19	19	19
			Std. Deviation	1.662	35.929	37.905	37.687
			Minimum	8	104	104	104
			Maximum	13 5	211 107	211 107	211 107
	<u>L</u>	<u> </u>	Range)	107	107	107

		Total	Mean	9.97	190.76	185.40	187.92
			N	29	25	25	25
			Std. Deviation				
				1.614	31.740	35.859	33.889
			Minimum	8	104	104	104
			Maximum	13	211	211	211
			Range	5	107	107	107
Total	SOP	BOYS	Mean	7.58	163.80	171.45	165.21
			N	118	103	95	89
			Std. Deviation	1.392	48.244	34.411	35.261
			Minimum	5			
					10	109	122
			Maximum	12	255	256	295
			Range	7	245	147	173
		GIRLS	Mean	7.70	157.34	176.06	171.49
			N	121	115	101	101
			Std. Deviation	1.526	60.555	36.492	40.570
			Minimum	5	3	105	90
			Maximum	12	260	262	258
			Range				
			_	7	257	157	168
		Total	Mean N	7.64 239	160.39 218	173.83 196	168.55 190
			Std. Deviation	1.459	55.053	35.483	38.205
			Minimum	5	3	105	90
			Maximum	12	260	262	295
			Range	7	257	157	205
	FSP	BOYS	Mean	10.24	156.50	162.16	178.64
			N	109	107	95	86
			Std. Deviation	1.972	37.647	35.176	109.197
			Minimum Maximum	7 14	24 210	102 220	11 1115
			Range	7	186	118	1104
		GIRLS	Mean	10.93	158.52	164.19	164.05
			N	115	113	103	92
			Std. Deviation	1.914	36.755	36.515	38.377
			Minimum	8	100	103	40
			Maximum	15	211	211	211
		Total	Range Mean	7	111	108	171
		Total		10.59	157.54	163.22	171.10
			N	224	220	198	178
			Std. Deviation	1.968	37.121	35.803	80.851
			Minimum	7	24	102	11
			Maximum	15	211	220	1115
			Range	8	187	118	1104
_		BOYS	Mean	8.86	160.08	166.81	171.81
Total			N	227	210	190	175
			Std. Deviation		43.221	35.015	80.617
				2.151	+		
			Minimum	5	10	102	11
			Maximum	14	255	256	1115
			Range	9	245	154	1104
		GIRLS	Mean	9.28	157.93	170.07	167.94

	N	236	228	204	193
	Std. Deviation	2.362	50.084	36.896	39.612
	Minimum	5	3	103	40
	Maximum	15	260	262	258
	Range	10	257	159	218
G. J.T. J	Mean	9.07	158.96	168.49	169.78
Grand Total	N	463	438	394	368
	Std. Deviation	2.268	46.878	35.993	62.498
	Minimum	5	3	102	11
	Maximum	15	260	262	1115
	Range	10	257	160	1104

Table 1.6. Total teaching days in the center by level

District	Center	Tot	al teachi	ing days in the center
		Level	Level	Level III
		I	II	
	Subedi Danda, Gajuri VDC	185	180	205
Dhading	Lo Gaun, Gajuri VDC	192	201	203
	Mathillo Worbang, Benighat VDC	210	210	210
	Ruding, Benighat VDC	200	205	210
	Mijar Gaun, Dhusa VDC	165	160	163
	Takthali, Jogimara VDC	212	198	196
	Bung Pung, Dhusa VDC	201	199	197
	Grasibas, Dhusa VDC	165	170	170
	Hekrang, Jogimara VDC	167	187	180
	Bodar Tole, Bariyapatti VDC - 1	209	211	208
Siraha	Dushad Tole, Kushaha Laxminiya VDC 8 and 9	249	258	262
	Navka Tole/Bazar, Tenuwapatti VDC - 3	248	250	255
	Chhajana, Vidyhanagar VDC - 6	220	230	230
	Balua Tole, Bariyarpatti VDC – 7	205	202	196
	Baniniya, Kushaha Laxminiya VDC – 1	187	178	178
	Sohapur, Tenuwapatti VDC - 8	210	204	203
	Vidhyanagar, Vidhyanagar VDC 1 &2	178	174	178

Table 1.7 Level-wise completion and dropout situation of CASP ASP Children

				Level	I completed	d				Level	II complete	d				Level	III complete	ed .	
	Level		Boys		Girls		Total		Boys		Girls		Total		Boys		Girls		Total
Dhading	or dropped out	N	%	N	%	N	%	N	%	N	%	N	%	N	%	N	%	N	%
	Completed	57	76.00	52	85.25	109	80.15	56	74.67	52	85.25	108	79.41	49	68.06	42	58.33	91	68.94
SOP	Dropped out	18	24.00	9	14.75	27	19.85	19	25.33	9	14.75	28	20.59	23	31.94	18	25.00	41	31.06
	Total	75	100.00	61	100.00	136	100.00	75	100.00	61	100.00	136	100.00	72	100.00	60	83.33	132	100.00
	Completed	61	93.85	39	100.00	100	96.15	49	75.38	32	82.05	81	77.88	47	72.31	24	61.54	71	68.27
FSP	Dropped out	4	6.15	0	0.00	4	3.85	16	24.62	7	17.95	23	22.12	18	27.69	15	38.46	33	31.73
	Total	65	100.00	39	100.00	104	100.00	65	100.00	39	100.00	104	100.00	65	100.00	39	100.00	104	100.00

Siraha	Level completed or dropped			Level	l I complete	d				Level	II complete	:d				Level	III complete	ed	
	out					Total		Boys		Girls		Total		Boys		Girls		Total	
		N	%	N	%	N	%	N	%	N	%	N	%	N	%	N	%	N	%
	Completed	38	88.37	48	80.00	86	83.50	34	79.07	46	76.67	80	77.67	31	72.09	46	76.67	77	74.76
SOP	Dropped out	5	11.63	12	20.00	17	16.50	9	20.93	14	23.33	23	22.33	12	27.91	14	23.33	26	25.24
	Total	43	100.00	60	100.00	103	100.00	43	100.00	60	100.00	103	100.00	43	100.00	60	100.00	103	100.00
Eab	Completed	44	100.00	76	100.00	120	100.00	44	100.00	71	93.42	115	95.83	41	93.18	58	76.32	99	82.50
FSP	Dropped out	0	0.00	0	0.00	0	0.00	0	0.00	5	6.58	5	4.17	3	6.82	18	23.68	21	17.50
	Total	44	100.00	76	100.00	120	100.00	44	100.00	76	100.00	120	100.00	44	100.00	76	100.00	120	100.00

Table 1.8 Level-wise completion and dropout situation of CASP ASP Children by level and center

		Level 1				
		Centre	Completed	Gen	der	Total
District	SOP/FSP		Dropout	Boys	Girls	
Dhading	SOP	Lo Gaun, Gajuri	Completed	10	12	22
			Dropout	0	1	1
		Ruding, Benighat	Completed	9	5	14
			Dropout	9	5	14
		Mijar Gaun, Dhusa	Completed	15	8	23
		Grasibas, Dhusa	Completed	12	13	25
		Hekrang, Jogimara	Completed	11	14	25
			Dropout	9	3	12
	FSP	Subedi Danda, Gajuri	Completed	17	7	24
			Dropout	3	0	3
		Mathillo Worbang, Benighat	Completed	11	11	22
		Takthali, Jogimara	Completed	15	10	25
		Bung Pung, Dhusa	Completed	18	11	29
			Dropout	1	0	1
Siraha	SOP	Bodar Tole, Bariyapatti - 1	Completed	10	11	21
		Dushad Tole, Kushaha Laxminiya 8 and 9	Completed	5	19	24
		Navka Tole/Bazar, Tenuwapatti - 3	Completed	9	12	21
		Chhajana, Vidyhanagar - 6	Completed	14	6	20
			Dropout	5	12	17
	FSP	Baluwa Tole, Bariyarpatti – 7	Completed	14	18	32
		Baniniya, Kushaha Laxminiya - 1	Completed	22	5	27
		Sohapur, Tenuwapatti - 8	Completed	0	32	32
		Vidhyanagar, Vidhyanagar 1 &2	Completed	8	21	29

		Leve	el 2			
District	SOP/FSP	Centre	Completed/	Gen	der	Total
			Droout	Boys	Girls	
Dhading				9	12	21
			Dropout	1	1	2
		Ruding, Benighat	Completed	9	5	14
			Dropout	9	5	14
		Mijar Gaun, Dhusa	Completed	15	8	23
		Grasibas, Dhusa	Completed	12	13	25
		Hekrang, Jogimara	Completed	11	14	25
			Dropout	9	3	12
	FSP	Subedi Danda, Gajuri	Completed	11	5	16
			Dropout	9	2	11
		Mathillo Worbang, Benighat	Completed	9	8	17
			Dropout	2	3	5
		Takthali, Jogimara	Completed	15	8	23
			Dropout	0	2	2
		Bung Pung, Dhusa	Completed	14	11	25
			Dropout	5	0	5

District	SOP/FSP	Centre	Completed/	Gen	der	Total	
			Droout	Boys	Girls		
	SOP	Bodar Tole, Bariyapatti - 1	Completed	10	11	21	
		Dushad Tole, Kushaha Laxminiya 8 and 9	Completed	5	19	24	
		Navka Tole/Bazar, Tenuwapatti - 3	Completed	8	12	20	
			Dropout	1	0	1	
Siraha		Chhajana, Vidyanagar - 6	Completed	11	4	15	
			Dropout	8	14	22	
	FSP	Baluwa Tole, Bariyarpatti – 7	Completed	14	17	31	
			Dropout	0	1	1	
		Baniniya, Kushaha Laxminiya - 1	Completed	22	5	27	
		Sohapur, Tenuwapatti - 8	Completed	0	28	28	
			Dropout	0	4	4	
		Vidhyanagar, Vidhyanagar 1 &2	Completed	8	21	29	

		Level 3	T T			T
District	SOP/FSP	Centre	Completed/	Gen		Total
			Dropout	Boys	Girls	
Dhading	SOP	Lo Gaun, Gajuri	Completed	9	11	20
			Dropout	1	2	3
		Ruding, Benighat	Completed	6	4	10
			Dropout	12	6	18
		Mijar Gaun, Dhusa	Completed	13	7	20
			Dropout	2	1	3
		Grasibas, Dhusa	Completed	12	13	25
			Completed	9	7	16
		Hekrang, Jogimara	Dropout	11	10	21
	FSP	Subedi Danda, Gajuri	Completed	10	4	14
			Dropout	10	3	13
		Mathillo Worbang, Benighat	Completed	9	5	14
			Dropout	2	6	8
		Takthali, Jogimara	Completed	14	7	21
			Dropout	1	3	4
		Bung Pung, Dhusa	Completed	14	8	22
			Dropout	5	3	8
G*1	SOP	Bodar Tole, Bariyapatti – 1	Completed	10	11	21
Siraha	SOP		_	5		
		Dushad Tole, Kushaha Laxminiya 8 and 9	_	8	19	24
		Navka Tole/Bazar, Tenuwapatti – 3	Completed		12	20
			Dropout	1	4	1
		Chhajana, Vidyhanagar – 6	Completed	8	4	12
-	EGD	D.1. (T.1. D.) (1) (7)	Dropout	11	14	25
	FSP	Baluwa Tole, Bariyarpatti – 7	Completed	12	16	28
		Denimina Kunhaha I	Dropout		2	-
		Baniniya, Kushaha Laxminiya – 1	Completed	22	5	27
		Sohapur, Tenuwapatti – 8	Completed		21	21
			Dropout		11	11
		Vidhyanagar, Vidhyanagar 1 &2	Completed	7	16	23
			Dropout	1	5	6

Table 1.9 Level-wise completion and drop-out situation of CASP ASP children by caste/ethnicity

Districts	caste/ethni				Level	I completed	ompleted			
			Brahr	nin/Chhetri	20,01			Dalits		
	Type of Center	Level completed	inclu	ding others	J	lanjati		Danis		
•		or dropped out	N	%	N	%	N	%		
	SOP	Completed	2	100.00	100	81.97	7	58.33		
D1 11		Dropped out	0	0.00	22	18.03	5	41.67		
Dhading		Total	2	100.00	122	100.00	12	100.00		
		Completed	2	66.67	76	98.70	22	91.67		
	FSP	Dropped out	1	33.33	1	1.30	2	8.33		
		Total	3	100.00	77	100.00	24	100.00		
		Completed	30	83.33	6	100.00	50	81.97		
a	SOP	Dropped out	6	16.67	0	0.00	11	18.03		
Siraha		Total	36	100.00	6	100.00	61	100.00		
	FSP	Completed	100	100.00	6	100.00	14	100.00		
		Dropped out	0	0.00	0	0.00	0	0.00		
		Total	100	100.00	6	100.00	14	100.00		
					Level	II completed	l			
Dhading	SOP	Completed	2	100.00	99	81.15	7	58.33		
8		Dropped out	0	0.00	23	18.85	5	41.67		
		Total	2	100.00	122	100.00	12	100.00		
	FSP	Completed	1	33.33	66	85.71	14	58.33		
		Dropped out	2	66.67	11	14.29	10	41.67		
		Total	3	100.00	77	100.00	24	100.00		
		Completed	27	75.00	6	100.00	47	77.05		
	SOP	Dropped out	9	25.00	0	0.00	14	22.95		
Siraha		Total	36	100.00	6	100.00	61	100.00		
	FSP	Completed	95	95.00	6	100.00	14	100.00		
		Dropped out	5	5.00	0	0.00	0	0.00		
		Total	100	100.00	6	100.00	14	100.00		
					Level	III complete				
	SOP	Completed	2					58.33		
Dhading		Dropped out	0	0.00	40	32.79) 5	41.67		
		Total	2	100.00	122	100.00) 12	100.00		
	FSP	Completed	1	33.33	58	75.32	2 12	50.00		
		Dropped out	2	66.67	19	24.68	3 12	50.00		
		Total	3	100.00	77	100.00	24	100.00		
		Completed	25	69.44	6	100.00) 46	75.41		
Siraha	SOP	Dropped out	11			0.00) 15			
		Total	36							
	FSP	Completed	83			1				
		Dropped out	17	+	_					
		Total	100							

Table 1.10. Number of CASP ASP Graduates in mother schools

Type of Center	Gender	dropped out from the center				Total		
SOP				Dhad				
		N	%	N	%	N	%	
	Boys	53	54.64	22	56.41	75	55.15	
	Girls	44	45.36	17	43.59	61	44.85	
	Total	97	100.00	39	100.00	136	100.00	
FSP	Boys	46	66.67	19	54.29	65	62.50	
	Girls	23	33.33	16	45.71	39	37.50	
	Total	69	100.00	35	100.00	104	100.00	
SOP				Siraha				
	Boys	18	40.00	25	43.10	43	41.75	
	Girls	27	60.00	33	56.90	60	58.25	
	Total	45	100.00	58	100.00	103	100.00	
FSP	Boys	18	43.90	26	32.91	44	36.67	
	Girls	23	56.10	53	67.09	76	63.33	
	Total	41	100.00	79	100.00	120	100.00	

Note: The total number of children who joined mother school in Dhading is 166. But is table 1.5 children who completed level three in Dhading is 162. There is a difference of four children who joined mother school without completing level three. This happened in Dhading because those four children who joined mother school did not complete level three. They dropped out from the center stayed home for a while and they went to mother school and got enrolled there. The head-teachers when they gave us the data included them as the children who joined mother school

4. Statistics from Mother Schools

Table 2.1 Distribution of CASP ASP Graduates in Mother Schools

DHAD	DHADING					I	Enrolled	grade of	the stu	dents					Ge		
Mother school	Center	Type		1		2		3	4	4		5		6	To	otal	
			В	G	В	G	В	G	В	G	В	G	В	G	В	G	Total
Shree Kalika SS, Dhusha - 5	Mijar Gaun, Dhusha VDC	SOP	-	-	-	-	-	-	13	10	-	-	-	-	13	10	23
Richok PS	Ruding #, Benighat VDC	SOP	-	-	-	-	2	1	-	-	-	-	-	-	2	1	3
Rawaldanda LS, Mahadevsthan – 5 (this is not the listed mother school)	Ruding #, Benighat VDC	SOP	-	-	-	-	1	1	1	-	-	-	-	-	2	1	3
Bageswori SS, Benighat – 1 (this is not the listed mother school)	Ruding #, Benighat VDC	SOP	-	-	-	-	-	1	1	1	-	-	-	-	1	1	2
Shree Kankalini PS, Gajuri	Lo Gaun, Gajuri VDC	SOP	-	2	3	5	-	-	5	4	-	-	-	-	8	11	19
PanchaKanya PS, Dhusha - 8	Grasibas, Dhusha VDC	SOP	-	-	1	2	7	9	4	1					12	12	24
Goirang LSS, Jogimara	Hekrang, Jogimara VDC	SOP	-	-	-	-	1	8	9	7	-	-	-	-	10	15	25
	Total		-	2	4	7	11	19	33	23	-	-	-	-	48	51	99
Adarsha HSS, Gajuri - 1	Subedidanda, Gajuri VDC	FSP	-	-	-	-	4	1	-	1	-	-	6	2	10	4	14
Rastriya LSS, Jogimara - 1	Takthali, Jogimara VDC	FSP	-	-	10	4	-	-	4	-	1	2	-	-	15	6	21
Orbang PS, Benighat	Mathillo Orbang, Benighat VDC	FSP	-	-	-	-	-	-	-	-	8	5	-	-	8	5	13
Chandrodaya Secondary School, Benighat (this is not the listed mother school)	Mathillo# Orbang, Benighat VDC	FSP	-	-	-	-	-	-	-	-			2	1	2	1	3
PanchaKanya PS, Dhusha - 8	Grasibas, Dhusha VDC	FSP	-		-	-	2	4	-	-	7		5	2	14	6	20
	Total		-	-	10	4	6	5	4	1	16	7	13	5	49	22	71
SIRA	HA																
Janata SS, Bariyarpatti - 1	Bodar Tole, Bariyarpatti	SOP	-	-	-	-	-	-	12	8	-	-		-	12	8	20

	VDC																
Janata H S, Kushaha Laxminiya - 1	Dushad tole, Kushaha Laxminiya VDC	SOP	-	-	-	-	-	-	3	12	-	-	-	-	3	12	15
Shree PS, Tenuwapatti – 8	Sohapur, Tenuwapatti VDC	SOP	-	-	-	-	-	-	2	1	-	-	-	-	2	1	3
Shree PS, Pipalchwok, Vidhyanagar – 1 (this is not a listed mother school)	Vidhyanagar, Vidhyanagar VDC 1 & 2	SOP/F SP	-	-	-	-	-	-	3	3	-	-	-	-	3	5	8
Ram Janaki SS* Vihdhyanagar - 5	Chhajana, Vidhyanagar VDC - 6	SOP	-	-	-	-	-	-	-	-	-	-	-	-	-	-	-
	Total		-	-	-	-	-	-	20	24	-	-	-	-	20	26	46
Janata SS, Bariyarpatti - 1	Baluwa Tole, Bariyarpatti VDC	FSP	-	-	-	-	-	-	-	-		-	6	9	6	9	15
Shree Sur LS, Kushaha Laxminiya - 5	Baniniya, Kushaha Laxminiya VDC	FSP	-	-	-	-	-	-	-	-	-	-	9	1	9	1	10
Shree PS, Tenuwapatti – 8	Sohapur, Tenuwapatti VDC	FSP	-	-	-	-	-	-	-	-	-	6	-	-	-	6	6
	Total		-	-	-	-	-	•	-	-	-	6	15	10	15	16	31
DHADIN	G SOP+FSP		•	2	14	11	17	24	37	24	16	7	13	5	97	73	170
SIRAHA	SOP+FSP		•	-	-	-	-	•	20	24	-	6	15	10	35	42	77
Gra	nd Total		-	2	14	11	17	24	57	48	16	13	28	15	132	115	247

Notes:

 $HSS = Higher\ Secondary\ School,\ SS = Secondary\ School,\ LSS = Lower\ Secondary\ School\ and\ PS = Primary\ School\ G=Girls\ and\ B=Boys.$

Students from Ruding center went to three schools however, Richok was the mother school. Similarly, students from Mathillo Orbang center went to two schools though Orbang PS was the mother school.

The figure of the number of graduates who joined mother school recorded in table 1.8 is also different from this table and the difference was caused due to the fact that some children when they graduated did not necessarily join only the mother schools. They might have joined the other schools and the children who joined other formal schools are not included in the data of this table.

^{*}One mother school did not provide the data

Table 2.2 Enrolment of CASP ASP Graduates in Mother Schools by District and Gender

District	Type of the			Gend	ler			
District	Center	Enrolled	В	oys	(Girls	T	'otal
	Center	Grades	N	%	N	%	N	%
	SOP	1	0	0.00	2	3.92	2	2.02
Dl 4!		2	4	8.33	7	13.73	11	11.11
Dhading		3	11	22.92	19	37.25	30	30.30
		4	33	68.75	23	45.10	56	56.57
		Total	48	100.00	51	100.00	99	100.00
	ECD	2	10	20.41	4	18.18	14	19.72
	FSP	3	6	12.24	5	22.73	11	15.49
		4	4	8.16	1	4.55	5	7.04
		5	16	32.65	7	31.82	23	32.39
		6	13	26.53	5	22.73	18	25.35
		Total	49	100.00	22	100.00	71	100.00
	Others	1	6	1.65	15	4.29	21	2.94
	Others	2	44	12.09	46	13.14	90	12.61
		3	75	20.60	88	25.14	163	22.83
		4	134	36.81	106	30.29	240	33.61
		5	33	9.07	33	9.43	66	9.24
		6	72	19.78	62	17.71	134	18.77
		Total	364	100.00	350	100.00	714	100.00

District	Type of the			Gend	ler			
	Center	Enrolled	В	oys	(Girls	T	otal
	COD	Grades	N	%	N	%	N	%
Siraha	SOP	3	0	0.00	2	7.69	2	4.35
		4	20	100.00	24	92.31	44	95.65
		Total	20	100.00	26	100.00	46	100.00
	FSP	5	0	0.00	6	37.50	6	19.35
		6	15	100.00	10	62.50	25	80.65
		Total	15	100.00	16	100.00	31	100.00
	Others	3	12	6.15	28	15.73	40	10.72
		4	105	53.85	75	42.13	180	48.26
		5	22	11.28	30	16.85	52	13.94
		6	56	28.72	45	25.28	101	27.08
		Total	195	100.00	178	100.00	373	100.00

Table 2.3 Enrolment of CASP ASP children in Mother Schools by Caste/Ethnicity

District	Type of	Enrolled Grade	Brahn	in/Chhetri					To	tal
	the		includ	ling others	Ja	najati	D	alits		
	center		N	%	N	%	N	%	N	%
Dhading	SOP	1	0	0.00	2	2.17	0	0.00	2	2.02
		2	1	50.00	10	10.87	0	0.00	11	11.11
		3	1	50.00	25	27.17	4	80.00	30	30.30
		4	0	0.00	55	59.78	1	20.00	56	56.57
		Total	2	100.00	92	100.00	5	100.00	99	100.00
	FSP	2	0	0.00	14	24.14	0	0.00	14	19.72
		3	0	0.00	6	10.34	5	41.67	11	15.49
		4	0	0.00	4	6.90	1	8.33	5	7.04
		5	0	0.00	23	39.66	0	0.00	23	32.39
		6	1	100.00	11	18.97	6	50.00	18	25.35
		Total	1	100.00	58	100.00	12	100.00	71	100.00
	Others	1	1	0.65	20	4.57	0	0.00	21	2.94
		2	15	9.80	64	14.61	11	8.94	90	12.61
		3	29	18.95	103	23.52	31	25.20	163	22.83
		4	42	27.45	160	36.53	38	30.89	240	33.61
		5	17	11.11	33	7.53	16	13.01	66	9.24
		6	49	32.03	58	13.24	27	21.95	134	18.77
		Total	153	100.00	438	100.00	123	100.00	714	100.00
Siraha	SOP	3	1	7.69	0	0.00	1	3.45	2	4.35
		4	12	92.31	4	100.00	28	96.55	44	95.65
		Total	13	100.00	4	100.00	29	100.00	46	100.00
	FSP	5	1	4.17	0	0.00	5	100.00	6	19.35
		6	23	95.83	2	100.00	0	0.00	25	80.65
		Total	24	100.00	2	100.00	5	100.00	31	100.00
	Others	3	22	9.32	1	3.03	17	16.35	40	10.72
		4	119	50.42	17	51.52	44	42.31	180	48.26
		5	22	9.32	7	21.21	23	22.12	52	13.94
		6	73	30.93	8	24.24	20	19.23	101	27.08
		Total	236	100.00	33	100.00	104	100.00	373	100.00

Table 2.4 Attendance of CASP ASP Graduates in Mother Schools

	Type of					Statistics			
District	the		Average attenda	nce(in		Std.			
	Center	Gender	days)		N	deviation	Minimum	Maximum	Range
	SOP	Boys	112.29		48	27.691	66	170	104
Dhading		Girls	117.78		51	39.942	32	170	138
		Total		115.07	99	34.354	32	170	138
	FSP	Boys	118.06		49	42.007	6	164	158
		Girls	122.27		22	40.528	8	168	160
		Total		119.37	71	41.311	6	168	162
	Others	Boys	131.89		351	32.578	11	185	174
		Girls	132.01		336	31.900	23	187	164
		Total		131.95	687	32.224	11	187	176
	SOP	Boys	144.30		20	14.704	125	170	45
Siraha		Girls	141.92		26	20.167	117	173	56
		Total		142.96	46	17.851	117	173	56
	FSP	Boys	148.80		15	17.973	108	172	64
		Girls	161.63		16	17.591	140	181	41
		Total		155.42	31	18.653	108	181	73
	Others	Boys	150.82		195	20.532	104	181	77
		Girls	154.25		178	20.641	117	181	64
		Total		152.46	373	20.628	104	181	77

Table 2.5 Attendance of CASP ASP Graduates in Mother Schools by Caste/Ethnicity

					Stati	stics		
District	Type of the Center		Average attendance	37	Std.	14.	16	n
		Caste-Ethnicity	(in days)	N	Deviation	Minimum	Maximum	Range
	SOP	Janajati Dalits	113.34	95	34.452	32	170	138
			137.67	3	6.658	130	142	12
Dhading		Brahmin/Chhetri including others	155.50	2	13.435	146	165	19
		Total	115.07	99	34.354	32	170	138
	FSP	Janajati	124.00	58	44.309	6	168	162
	FSP	Dalits	98.25	12	8.114	86	114	28
		Brahmin/Chhetri including others	104.00	1		104	104	0
		Total	119.37	71	41.311	6	168	162
		Janajati	130.39	416	31.956	11	187	176
		Dalits	129.19	122	29.529	70	185	115
	Others	Brahmin/Chhetri including others	138.56	149	34.345	41	187	146
		Total	131.95	<i>687</i>	32.224	11	187	176
	COD	Janajati	125.75	4	.957	125	127	2
	SOP	Dalits	141.62	29	15.335	117	170	53
		Brahmin/Chhetri including others	151.23	13	21.653	122	173	51
Siraha		Total	142.96	46	17.851	117	173	56
Sirana	FGD	Janajati	159.50	2	2.121	158	161	3
	FSP	Dalits	178.20	5	2.588	176	181	5
		Brahmin/Chhetri including others	150.33	24	17.641	108	176	68
		Total	155.42	31	18.653	108	181	73
		Janajati	153.45	33	21.440	119	180	61
		Dalits	155.12	104	21.281	118	181	63
	Others	Brahmin/Chhetri including others	151.13	236	20.104	104	181	77
		Total						
			152.46	373	20.628	104	181	77

5. List of the children enrolled in the centers

Different from previous list
Not in current list
Not in Previous list/
additional

Dha	ding			Dha	ading		
	SOP - Sub	edi Da	nda		Lo Ga	un	
Previ	ous list	Real	ity Check	Prev	rious list	Real	lity Check
SN		SN	Name of the	SN		SN	Name of the
	Name of the Children		Children		Name of the Children		Children
1	Tank Nepali		Tanka Nepali	1	Hira Maya Tamang	1	Hira Maya Tamang
2	Sangita Nepali		Sangita Nepali	2	Phul Maya Tamang	2	Fulmaya Tamang
3	Sunita Nepali		Sunita Nepali	3	Tek Bahadur Tamang	3	Tek Bdr. Tamang
4	Prakash Nepali		Prakash Nepali	4	Hari Maya Tamang	4	Hari Maya Tamang
5	Rajan Mijar		Rajan Mijar	5	Keshav Tamang	5	Keshav Tamang
6	Pramila Nepali		Pramila Nepali	6	Kamala Bhujel	6	Kamala Bhujel
7	Rajan Pariyar		Rajan Pariyar	7	Santosh Tamang	7	Santosh Tamang
8	Ramesh Nepali Kha		Ramesh Nepali "Kha"	8	Sumitra Praja	8	Sumitra Praja
9	Bikram Pariyar		Bikram Pariyar	9	Singhe Ram Tamang	9	Singhe Ram Tamang
			Laxman Mijar		Chandra Bdr. Tamang		Chandra Bahadur
10	Laxman Mijar		5 3 5 11	10	D. 1	10	Tamang
	D 1611		Ram Mijar		Dipak Tamang		Chandra Bdr.
11	Ram Mijar		D D 1 1 D W	11		11	Tamang
12	Ram Bdr BK		Ram Bahadur B.K	12	Indra Bahadur Tamang	12	Indra Bdr Tamang
13	Raju BK		Raju B.K	13	Radhika Tamang	13	Radhika Tamang
14	Laxmi Shrestha		Laxmi Shrestha	14	Shanti Maya Tamang	14	Shanti Maya Tamang
15	Rita Mijar		Rita Mijar	15	Sanju Tamang	15	Sanju Tamang
16	Shankar Lamsal		Shankar Lamsal	16	Malati Subedi	16	Malati Subedi
17	Bikram Lamsal		Bikrem Lamsal	17	Yuba Raj Tamang	17	Yuba Raj Tamang
18	Hira BK		Hira B.K	18	Asmita Tamang	18	Asmita Tamang
19	Prabati BK		Parbati B.K	19	Ramesh Praja	19	Ramesh Praja
20	Ramsharan BK		Ram Sarabn B.K	20	Sita Praja	20	Sita Praja
21	Ramesh Nepali ka		Ramesh Nepali "Ka"	21	Ram Bahadur Praja	21	Ram Bahadur Praja
22	Susan Nepali		Susan Nepali	22	Samjhana Praja	22	Samjhana Praja
23	Shiva hari Nepali		Shiva Hari Nepali	23	Chandra Bahadur Tamang	23	Chandra Bahadur
24	Sugar Magarati		Sugan Magrati	23		23	Tamang
25	Buddhi Man Mishra		Buddhiman Mijar				
26	Ram sharan Mishra		Ram Saran Mijar				
27	Madan Nepali		Madan Nepali				
21	iviauan ivopan		1714duii 140puii				
<u> </u>							
<u> </u>							
						1	
		1				<u> </u>	

Dha	ding			Dhading								
	Mathillo Wo	orbang	/ FSP		Rudin	g/SOP						
Previo	ous list	Reali	ity Check	Prev	rious list	Real	lity Check					
SN	Name of the Children	SN	Name of the Children	SN	Name of the Children	SN	Name Children	of	the			
1	Bel Bahadur Chepang		Bel Brd. Chepang	1	Suman Lal Shrestha							
1	SantaMaya Chepang		Santa maya Chepang	1	Rajan Lal Shrestha		Suman lal					
2	Bhakta Bahadur Chepang		Bhakta Bdr Chepang	2	Mira Bisunkhe		Rajan Lal		na			
3	Rin Maya Chepang		Rina Maya Chepang	3	Bhim Bahadur Bisunkhe		Mira Bisuk		1-1			
4	Suku Maya Chepang		Suku Maya Chepang	4	Dibas Bhujel		Bhim Bdr.		kne			
5	Subba Bahadur Chepang		Shanti Maya Subba	5	Anisha Bhujel		Dibas Bhu	jei				
6	Subba Balladul Chepang		Bdr. Chepang	6	Allisha Bhujei		Anisha Bu	iel				
7	Shanti Maya Chepang		Shanti Maya Chepang	7	Raj Kumar Shrestha		Raj Kumar		stha			
8	Krishna Bahadur Chepang		Krishna Bahadur Chepan	8	Rajendra Shrestha		Rajendra S					
9	Prem Bahadur Chepang		Prem Bahadur Chepang	9	Sharmila Chepang		Sharmila C					
	Durga Bahadur Chepang		Durga Bahadur Chepang		Shanti Maya Bisunkhe		Shanti May		·B			
10				10	-		Bisunkhe	,				
11	Indra Maya Chepang		Indra Bdr.	11	Gita Ghale		Gita Ghale	;	-			
12	Shri Krishna Chepang		Sher Bdr.	12	Devendra Ghale		Devendra (Ghale				
	Sher Bahadur Chepang		Sher Bahadur Chepang		Shanti Maya Chepang		Shanti May	ya				
13				13			Chepang					
	Ram Maya Lohani		Ram Maya Lohani		Sukha Maya Chepang		Sukha May	/a				
14				14			Chepang					
	Chana Mati Chepang		Chana Mati Chepang		Chandra Bahadur Chepang		Chandra B	dr.				
15				15			Chepang					
16	Bishnu Maya Chepang		Bishnu Maya Chepang	16	Ram Bahadur Chepang		Ram Bdr. (Chepa	ng			
15	Prem Bahadur Chepang		Prem Bahadur Chepang	1.5	Sukha Bahadur Chepang		G 11 D 1	C1				
17	(Sano) Ugeli Maya Chepang		(Sano) Ugeli Maya Chepang	17	Bil Bahadur Chepang		Sukha Bdr					
18	Prakash Chepang		Prakash Chepang	18	Shanta Bahadur Chepang		Bil Bdr. Cl					
19	ChiniMaya Chepang		ChiniMaya Chepang	19	Ram Chepang		Shanta Bdı					
20	Gyan Bahadur Chepang		Gyan Bahadur Chepang	20	Shyam Chepang		Ram Bdr. Ch		ng			
21	Binda Maya Chepang		Binda Maya Chepang	21	Phul Maya Bisunkhe		Shyam Che Ful Myay l		rla o			
23	Bel Bahadur Chepang		Bel Bahadur Chepang	23	Bir Bahadur Chepang		Bir Bdr. Cl					
23	Dei Danadui Chepang		Dei Danadui Chepang	24	Bishal Bayalkoti		Bishal Bay					
				25	Dol Narayan Shrestha		Dol Naraya		.1			
				23	Doi i tarayan binebina		Shrestha	an				
				26	Samikshya Shrestha		Samiksha S	Shrestl	ha			
				27	Santha Bahadur Nepali		Santha Br.					
				28	Tara Nepali		Tara Nepal		1			
				20	1		тага глора					
				1								
				1								
				i i								
				l								
				l								
				l								
				i i								

Dha	ding			Dhading								
	FSP- B	ung pu	ng	1	Mijar Gaun /SOP - Sl	ree Ja	na Private					
Previ	ous list		ity Check	Prev	rious list		lity Check					
SN		SN	ľ	SN		SN	Name of the					
DI (Name of the Children		Name of the Children	511	Name of the Children	DI (Children					
1	Himlal Praja	1	Himlal Praja	1	Dipak Praja	1	Dipak Praja					
2	Hari Maya Praja	2	Har Maya Praja	2	Milan Ruwali	2	Milan Ruwali					
3	Raj kumar Praja	3	Raj Kumar Parja	3	Sarawati Praja	3	Sarawati Praja					
4	Purna Bahadur Praja	4	Purna Bdr. Praja	4	Shristi Praja	4	Shristi Praja					
5	Bishnu Maya Praja	5	Bishnu Maya Praja	5	Surya Praja	5	Surya Praja					
6	Solti Maya Praja	6	Solt Maya Paraja	6	Purushottam Praja	6	Purushottam Praja					
7	Indra Bhadur Praja	7	Indra Brd. Praja	7	Roshan Ruwali	7	Roshan Ruwali					
8	Chandra Bahadur Praja	8	Chandra Bdr. Praja	8	Suman Praja	8	Suman Praja					
9	Buddhilal Praja	9	Buddhilal Praja	9	Sumita Praja	9	Sumita Praja					
10	Guthe Bahadur Praja	10	Guthe Bdr. Praja	10	Samjhana Praja	10	Samjhana Praja					
11	Shiva Bahadur Praja	11	Shiva Bdr. Praja	11	Samjhana Gurung	11	Samjhana Gurung					
12	Ram Hari Praja	12	Ram Hari Praja	12	Binita Praja	12	Binita Praja					
13	Phun Maya Praja	13	Phum Maya Praja	13	Raju Praja	13	Raju Praja					
14	Ram Kumar Praja	14	Ram Kumar Praja	14	Tanka Shrestha	14	Tanka Shrestha					
15	Sarita Praja	15	,	15	Binod Praja	15	Binod Praja					
16	Shyam Bahadur Praja	16	Shyam Bdr. Praja	16	Amrit Gurung	16	Amrit Gurung					
17	Santa Bahadur Praja	17	Santa Bdr. Praja	17	Hari Gurung	17	Uttara hari					
18	Ram Krishna Praja	18	Ram Krishna Praja	18	Buddhi Praja	18	Buddhi Praja					
19	Himali Maya Praja	19	Himali Maya Praja	19	Rajan Praja	19	Rajan Praja					
20	Krishna Maya Praja	20	Krishna Maya Praja	20	Sushila Praja	20	Sushila Praja					
21	Ram Bahadur Praja	21	Ram Bdr. Praja	21	Ganga Praja	21	Ganga Praja					
22	Suni Maya Praja	22	Suni Maya Praja	22	Purna Gurung	22	Purna Gurung					
23	Raju Praja Chepang	23	Raju Praja Chepang	23	Krishna Praja	23	Krishna Praja					
24	Dil Maya Praja	24	Dil Maya Praja	24		24						
25	Santa Bahadur Praja	25	Santa Bdr. Praja	25		25						
26		26	Churi Maya MC	26		26						
27		27	Bimal Praja	27		27						
28		28	Rajendra	28		28						
29		29	Krishna Kumari	29		29						
30		30	Dal Bdr. Praja	30		30						
31		31		31		31						
32		32		32		32						
33		33		33		33						
34		34		34		34						
35		35		35		35						
36		36		36		36						
37		37		37		37						

Dha	ding			Dha	ading		
	SOP	- Grsib	as		Takthali /FSP- Jalakan	ya Bai	ikalpik Vidhyalaya
Previ	ous list	Real	ity Check	Prev	rious list		lity Check
SN	Name of the	SN		SN		SN	
	Children		Name of the Children		Name of the Children		Name of the Children
1	Gopilal Pariyar	1	Gopilal Pariyar	1	Bhim Bahadur Praja	1	Bhim Bahadur Praja
2	Asmita Pulami	2	Asmita Pulami	2	Dirga Maya Praja	2	Durga Praja
3	Januka Lamichhane	3	Januka Lamichhane	3	Sirjan Praja	3	Sirjana Praja
4	Nirmala Pariyar	4	Nirmala Pariyar	4	Pradip Praja	4	Pradeep Praja
5	Astha Ale	5	Astha Ale	5	Asmita Praja "Thulo"	5	Asmita (Thuloo)A
6	Manoj Pariyar	6	Manoj Pariyar	6	Asmita Praja	6	Asmita (Sanu)B
7	Laxmi Ale	7	Laxmi Ale	7	Krishna Bahadur Praja	7	Krishna Bahadur Praja
8	Kopila Baral	8	Kopila Baral	8	Suntauli Praja	8	Suntauli Praja
9	Bishal Lamichhane	9	Bishal Lamichhane	9	Sujan Praja	9	Sujan Praja
10	Suchana Adhikari	10	Suchana Adhikari	10	Laxman Praja	10	Laxman Praja
11	Manisha Pulami	11	Manisha Pulami	11	Kamal Bahadur Praja	11	Kamal Bahadur Praja
12	Nabin Ale	12	Nabin Ale	12	Ram Bahadur Praja	12	Ram Bahadur Praja
13	Tika Bahadur Ale	13	Tika Bahadur Ale	13	Khop Bahadur Praja	13	Khop Bahadur Praja
14	Dinesh Ale	14	Dinesh Ale	14	Bhesh Bahadur Praja	14	Bhesh Bahadur Praja
15	Asmita Ale	15	Asmita Ale	15	Goni Bahadur Praja	15	Goni Bahadur Praja
16	Kiran Ale	16	Kiran Ale	16	Megchan Bahadur Praja	16	Megchan Bahadur Praja
17	Krishna Ale	17	Krishna Ale	17	Renger Bahadur Praja	17	Renger Bahadur Praja
18	Sunil Baral	18	Sunil Baral	18	Raj Kumar Praja	18	Raj Kumar Praja
19	Pralhad Thapa	19	Pralhad Thapa	19	Santa Bahadur Praja	19	Santa Bahadur Praja
20	Minaka Ale	20	Minaka Ale	20	Arun Praja	20	Arun Praja
21	Sharmila Ale	21	Sharmila Ale	21	Tej Bahadur Praja	21	Tej Bahadur Praja
22	Ganga Bahadur Ale	22	Ganga Bahadur Ale	22	Majur Maya Praja	22	Majur Maya Praja
23	Asmita Baral	23	Asmita Baral	23	Om kumari Praja	23	Om kumari Praja
24	Prakash Thapa	24	Prakash Thapa	24	Gita Kumari Praja (Kali)	24	Gita Kumari Praja (Kali)
25	Sushil Pulami	25	Sushil Pulami	25	Pancha Kumari Praja (Kanchi)	25	Pancha Kumari Praja (Kanchi)
26		26		26		26	
27		27		27		27	
28		28		28		28	
29		29		29		29	
30		30		30		30	
31		31		31		31	
32		32		32		32	
33		33		33		33	
34		34		34		34	
35		35		35		35	
36		36		36		36	
37		37		37		37	

Dha	ding			Dhading				
.		I						
	ious list	Reality Check		_	rious list	Reality Check		
SN	Name of the Children	SN	Name of the Children	SN	Name of the Children	SN	Name of the Children	
1	Gum Bahadur Praja	1	Gum Bahadur Praja	1		1		
2	Samita Praja	2	Samita Praja	2		2		
3	Sanukanchi Praja	3	Sanukanchi Praja	3		3		
4	Chandra Lal Praja	4	Chandra Lal Praja	4		4		
5	Basan Praja	5	Basan Praja	5		5		
6	Man Krmari Praja	6	Man Krmari Praja	6		6		
7	Hasti Praja	7	Hasti Praja	7		7		
8	Kabiraj Praja	8	Kabiraj Praja	8		8		
9	Binod Praja	9	Binod Praja	9		9		
10	Baburam Praja	10	Baburam Praja	10		10		
11	Thakur Praja	11	Thakur Praja	11		11		
12	Milan Praja	12	Milan Praja	12		12		
13	Bimala Praja	13	Bimala " A"	13		13		
14	Anita Praja	14	Anita Praja	14		14		
15	Ujeli Gurung	15	Ujeli Gurung	15		15		
16	Samche Praja	16	Samche Praja	16		16		
17	Kamal Gurung	17	Kamal Gurung	17		17		
18	Sarkina Praja	18	Sarkina Praja	18		18		
19	Gopi Praja	19		19		19		
20	Fultin Praja	20	Fultin Praja	20		20		
21	Santa Bahadur Praja	21	Santa Bahadur Praja	21		21		
22	Junu Maya Praja	22	Junu Maya Praja	22		22		
23	Sita Praja	23	Sita Praja	23		23		
24	Mangu Gurung	24	Mangu Gurung	24		24		
25	Maiti Praja	25	Maiti Praja	25		25		
26	Rita Praja	26	Rita Praja	26		26		
27	Sun Maya Praja	27	Sun Maya Praja	27		27		
28	Manjale Praja	28	Manjale Praja	28		28		
29	Krishna Kumari Gurung	29	Krishna Kumari Gurung	29		29		
30	Radhika Praja	30	Radhika Praja	30		30		
31	Indra Bahadur Praja	31	Indra Bahadur Praja	31		31		
32	Chuka Praja	32	Chuka Praja	32		32		
33	Shisir Praja	33	Shisir Praja	33		33		
34	Kumar Praja	34	Kumar Praja	34		34		
35	Aita Bahadur Praja	35	Aita Bahadur Praja	35		35		
36	Bijaya Praja	36	Bijaya Praja	36		36		
37	Arjun Praja	37	Arjun Praja	37		37		

Siraha					Siraha						
	FSP- Ba	rivapa	tti,7	FSP- Bariyapatti,1							
Previ	Previous list Reality Check				Previous list Reality Check						
SN	Name of the Children		Name of the Children	SN Name of the Children		SN	Name of the Children				
1	Shambhu Kumar Yadav	1	Shambhu Kumar Yadav	1	Anand Ram	1	Anand Ram				
2	Sangita Yadav	2	Sangita Yadav	2	Ram Autar Ram	2	Ram Autar Ram				
3	Kabita Kumari Yadav	3	Kabita Kumari Yadav	3	Punita Kumari Ram	3	Sunita Kumari Ram				
4	Phul Kumari Yadav	4	Kul Kr. Yadav	4	Santosh Kumar Ram A	4	Santosh Kumar Ram A				
5	Rubi Kumari Yadav	5		5	Binita Kumari Ram	5	Binita Kumari Ram				
6	Kusun Dev Yadav	6	Kusun Dev Yadav	6	Anita Kumari Ram	6	Anita Kumari Ram				
7	Shiv Kumari Yadav	7	Shiv Kumari Yadav	7	Arun Kumar Ram	7	Arun Kumar Ram				
8	Madhav Kumar Yadav	8	Madhav Kumar Yadav	8	Mukesh Kumar Ram	8	Mukesh Kumar Ram				
9	Sumitra Kumari Yadav	9	Sumitra Kumari Yadav	9	Tara Ram	9	Tara Ram				
10	Raju Kumar Yadav	10	Raju Kumar Yadav	10	Chandrakala Ram	10	Chandrakala Ram				
11	Kuldip Yadav	11	Kuldip Yadav	11	Upendra Kumar Ram	11	Upendra Kumar Ram				
12	Ranjit Kumar Yadav	12	Ranjit Kumar Yadav	12	Sikandra Ram	12	Sikandra Ram				
13	Saraswati Kumari Yadav	13	Saraswati Kumari Yadav	13	Santosh Kumar Ram B	13	Santosh Kumar Ram B				
14	Ambika Kumari Yadav	14	Ambika Kumari Yadav	14	Shankar Kumar Ram	14	Shankar Kumar Ram				
15	Anita Kumari Yadav (A)	15	Anita Kumari Yadav (A)	15	Renu Kumari Ram	15	Renu Kumari Ram				
16	Shiv Kumar Yadav	16	Shiv Kumar Yadav	16	Laxmi Ram	16	Laxmi Ram				
17	Binita Kumari Yadav	17	Binita Kumari Yadav	17	Lila Kumari Ram	17	Lila Kumari Ram				
18	Babita Kumari Yadav	18	Babita Kumari Yadav	18	Shiv Kumar Ram	18	Shiv Kumar Ram				
19	Amirka Kumari Yadav	19	Amirka Kumari Yadav	19	Ganapait Ram	19	Ganapait Ram				
20	Anita Kumari Yadav	20	Anita Kumari Yadav	20	Babita Kumari Ram	20	Babita Kumari Ram				
21	Umesh Kumar Yadav	21	Umesh Kumar Yadav	21	Mohan Kumar Ram	21	Mohan Kumar Ram				
22	Lila Kumari Yadav	22	Lila Kumari Yadav	22		22					
23	Sel Kumari Yadav	23	Sel Kumari Yadav	23		23					
24	Dilip Kumar Yadav	24	Dilip Kumar Yadav	24		24					
25	Shambhu Yadav	25	Shambhu Yadav	25		25					
26	Hari Kumar Yadav	26	Hari Kumar Yadav	26		26					
27	Ram Ratan Yadav	27	Ram Ratan Yadav	27		27					
28	Sanjiv Kumar Yadav	28	Sanjivani Kr. Yadav	28		28					
29	Rita Kumari Yadav	29	Rita Yadav	29		29					
30	Dev Kumari Yadav	30	Dev Kumari Yadav	30		30					
31	Sulekha Yadav	31	Sulekha Yaday	31		31					
32	Suresh Kumar Yaday	32	Suresh Kumar Yadav	32		32					
33		33	Raju Kumai Yadav	33		33					
34		34	Raju Kumai Tauav	34		34					
35		35		35		35					
36		36		36		36					
37		37		37		37					

Siraha					Siraha						
	FSP-Ten	ntti,8	SOP- Labhukha tole-								
Previ	Previous list Reality Check				Previous list Reality Check						
SN	Name of the Children SN		Name of the Children	SN Name of the Children		SN	Name of the Children				
1	Pijhava Kumari	1		1	Ranjita Kumari Yadav	1	Ranjit kumari Yadav				
2	Achuliya Kumari Mandal	2	Achuliya Kumari Mandal	2	Masesh Kumar Ray	2	Mahesh Kr. Ray				
3	Shila Kumari Mandal	3	Shila Kumari Mandal	3	Suresh Kumar Ray	3	Suresh Kr Ray				
4	Purush Kumari Mandal	4	Purush Kumari Mandal	4	Surje Ray	4	Surje Kr Ray				
5	Tara Kumari Mandal	5	Tara Kumari Mandal	5	Saroj Kumar Yadav	5	Saroj Kr Yadav				
6	Ranjita Kumari Mandal	6	Ranjita Kumari Mandal	6	Kabita Kumari Yadav	6	Kabita Kr Yadav				
7	Palahash Kumari	7		7	Ram Sharan	7	Ram Saran Ram				
8	Suna Kumari Mandal	8	Suna Kumari Mandal	8	Ram Sebak Ram	8	Ram Sebak Ram				
9	Nirmala Kumari Mandal	9	Nirmala Kumari Mandal	9	Indra Dev Ram	9	Indra Dev Ram				
10	Tuniya Kumari Mandal	10	Tuniya Kumari Mandal	10	Laxmi Ram	10	Laxmi Ram				
11	Shila Kumari Mandal	11	Shila Kumari Mandal	11	Punita Kumari Sadaya	11	Punita Sadaya				
12	Samindari Kumari Mandal	12	Samindari Kumari Mandal	12	Sarita Kumari Yadav A	12	Sarita Kr. Saday A				
13	Amar Kumari Rai	13	Amar Kumari Rai	13	Anita Kumari Saday	13	Anita Kumari Saday				
14	Uma Kumari Mandal	14	Uma Kumari Mandal	14	Ram Sati Kumari Sharma	14	Ram Sati Kr. Yadav				
15	Punam Kumari Mandal	15	Punam Kumari Mandal	15	Kakulti Kumari Sharma	15	Kakulti Kumari Sharma				
16	Pavitari Kumari Mandal	16	Pavitari Kumari Mandal	16	Manita Kumari Yadav	16	Monita Kumari Yadav				
17	Sabitri Kumari Mandal	17	Sabitri Kumari Mandal	17	Md. Sarood Miya	17					
18	Amalas Kumari Yadav	18	Amalas Kumari Yadav	18	Sumindra Kumari	18					
19	Aikalash Kumari Yadav	19	Aikalash Kumari Yadav	19	Punita Kumari Saday	19	Punita Kumari Saday				
20	Lalita Kumari Yadav	20	Lalita Kumari Yadav	20	Sarita Kumari Yadav B	20	Sarita Kr. Saday B				
21	Phulo Kumari Yadav	21	Phooloo Kumari Yadav	21	Sarita Kumari Saday	21	Sarita Kumari Saday				
22	Kala Kumari Yadav	22	Kala Kumari Yadav	22		22	Reswo Kr. Yadav				
23	Bimla Kumari Yadav	23	Bimla Kumari Yadav	23		23	Jageswor Yadav				
24	Phulwa Kumari Mandal	24	Phulawa Kumari Mandal	24		24	Sita Kr. Yadav				
25	Rekha Kumari Mandal	25	Rekha Kumari Mandal	25		25					
26	Ranjita Kumari Yadav	26	Ranjita Kumari Yadav	26		26					
27	Shova Kumari Yadav	27	Shova Kumari Yadav	27		27					
28	Biva Kumari Mandal	28	Bima Kumari Mandal	28		28					
29	Arhuliya Kumari Mandal	29	Arhuliya Kumari Mandal	29		29					
30	Koshila Kumari Mandal	30	Koshila Kumari Mandal	30		30					
31	Lilam Kumari Mandal	31	Lilam Kimari Mandal	31		31					
32	Shila Kumari Mandal	32	Sheela Kumari Mandal	32		32					
33		33	Tinku	33		33					
34		34	Punita Kumari Mandal	34		34					
35		35		35		35					
36		36		36		36					
37		37		37		37					

Sira	ha			Siraha					
	FSP-Vidhy	anaga	r 1&2	SOP- Chhajana					
Previ	ous list				ious list Reality Check				
SN	Name of the Children	SN	Name of the Children	SN	Name of the Children	SN	Name of the Children		
1	Dharma Dev Ram	1	Dharmadev Ram	1	Soni Kumari Mochi	1	Soni Kumari Mochi		
2	Selo Kumari Ram	2	Salo Kumari Ram	2	Sangita Kumari Mochi	2	Sangita Kr. Mochi		
3	Ukha Kumari Sahani	3	Ukha Kumari Ram	3	Dharma Nath Mochi	3	Dharma Nath Mochi		
4	Babita Kumari Mandal	4	Babita Kumari Mandal	4	Renu Kumari Mochi	4	Renu Kr. Mochi		
5	Sabita Kumari Mandal	5	Sabita Kumari Mandal	5	Bimla Kumari Mochi	5	Bimala Mochi		
6	Manisha Kumari Mandal	6	Manisha Kumari Mandal	6	Gita Kumari Mochi	6	Gita Kr. Mochi		
7	Prabhav Kumari Mandal	7	Prabhab Kumari Mandal	7	Rita Kumari Mochi	7	Rita Kumari Mochi		
8	Anjira Kumari Mandal	8	Anjira Kumari Mandal	8	Amar Sadaya	8	Amar Sadaya		
	Phuleshwari Mandal		Fuleswori Kumari		Kakulti Kumari Mochi				
9		9	Mandal	9		9	Kakuli Kr. Mochi		
10	Sunita Kumari Mandal	10	Sunita Kumari Mandal	10	Lalita Kumari Mochi	10	Lalita Mochi		
11	Pramila Kumari Yadav	11	Pramila Kumari Yadav	11	Ram Kumari Mochi	11	Ramkumari Mochi		
12	Shibodhan Sahani	12	Shibodhan Kumar Yadav	12	Bindeshwor Mochi	12	Bindeswor Mochi		
13	Md. Habib Rain	13	Md. Habib Rain	13	Tribhuvan Sadaya	13	Tribhuvan Sadaya		
14	Sanjita Kumari Yadav	14	Sanjeeta Kumari Yadav	14	Usha Thakur	14	Usha Thakur		
15	Sajin Kumar Yadav	15	Sajin Kumar Yadav	15	Rina Thakur	15	Rina Thakur		
16	Usha Kumari Yadav	16	Usha Kumari Mandal	16	Indal Yadav	16	Indal Yadav		
17	Rashida Khatun	17	Rasida Khatun	17	Md. Sarood	17	Sarud Mahamod		
18	Rabin Kumari	18	Rabin Kumari Yadav	18	Sumindra Kumari Yadav	18	Sumindra Yadav		
19	Shiv Kumar	19	Shiva Kumar Yadav	19	Punita Kumari Domas	19	Punita Domas		
20	Surekha Kumari Yadav	20	Surekha Kumari Yadav	20	Sarita Kumari Dom	20	Sarita Dom		
21	Sanjira Kumari Mandal	21	Sanjira Kumari Mandal	21	Om Prakash Yadav	21	Om Prakash Yadav		
22	Pabita Kumari Mandal	22	Pabita Kumari Mandal	22	Mahamad Azim	22	Mahamad Azim		
23	Chandula Singh	23	Chandula Singh	23	Pramod Yadav	23	Pramod Yadav		
24	Sharmila Kumari Yadav	24	Sharmila Kumari Yadav	24	Shubha Narayan Yadav	24	Subha Narayan Yadav		
25	Ram Pramod Yadav	25	Ram Pramod Kumar	25	Subhas Kumar Yadav	25			
2.1		-	Yadav			-	Subhash Yadav		
26	Mariyam Khatun	26	Mariyam Khatun	26	Sachindra Kumar	26	Sachindar Kr. Das		
27	Mamata Kumari Yadav	27	Mamata Kumari Yadav	27	Nasira Khatun	27	Nasira Khatun		
28	Laxmeshwor Yadav	28	Laxmiswar Yadav	28	Mahamad Afroj	28	Mahamad Afroj		
29	Ajit Mandal	29	Ajita Mandal	29	Nasima Khatun	29	Nasima Khatun		
30		30		30	Nawalkishwor Mandal	30	Nabal Kishor Mandal		
31		31		31	Mahamad Sarif	31	Mahamad Sarif		
32		32		32	Vina Kumari Yadav	32	Bina Yadav		
33		33		33	Prakash Chandra Yadav	33	Prakash Chandra Chandra Yadav		
34		34		34	Samida Khadun	34	Sajida Khadun		
35		35		35	Hina Kumari Das	35	Hina Kr. Das		
36		36		36	Bharati Kumari Kr. Mandal	36	Bharati Kr. Mandal		
37		37		37	Jivachha Kumar	37	Jibadh Saha		

Siraha					Siraha				
	FSP-Sri Nub Ja	laxmaniya							
Previ	ous list	Reali	ty Check	Previous list		Real	lity Check		
SN	Name of the Children	SN	Name of the Children	SN	SN Name of the Children		Name of the Children		
1	Asmita Kumari Sahani	1	Asmita Sahani	1	Nilam Kumari Paswan	1	Nilam Kumari Paswan		
2	Pradip Kumar Sahani	2	Pradeep Kr. Sahani	2	Sipi Kumari Paswan	2	Sipi Kumari Paswan		
3	Ghuran Sahani	3	Ghuran Kr. Sahani	3	Punam Kumari Paswan	3	Punam Kumari Paswan		
4	Amirka Kumari Sahani	4	America Kr Sahani	4	Umda Kumari Paswan	4	Umda Kumari Paswan		
5	Suresh Kumar Sahani	5	Suresh Kr. Sahani	5	Pinky Kumari Paswan	5	Pinky Kumari Paswan		
6	Santosh Kumar Sahani	6	Santosh Kr Sahani	6	Jay Prakash Paswan	6	Jay Prakash Paswan		
7	Ranjit Kumar Sahani	7	Ranjeet Kr. Sahani	7	Ramila Kumari Paswan	7	Ramila Kumari Paswan		
8	Shambhu Sahani	8	Shambhu Sahani	8	Rina Kumari Kamait	8	Rina Kumari Kamait		
9	Punita Kumari Sahani	9	Punita Kumari Sahani	9	Manika Kumari Paswan	anika Kumari Paswan 9 Ma			
10	Dharmabir Sahani	10	Dharma bir Sahani	10	Rinju Kumari Saha	10	Rinju Kumari Saha		
11	Roshan Kumari Sahani	11	Roshan Kr. Sahani	11	Ansu Kumari Paswan	11	Ansu Kumari Paswan		
12	Nitin Kumar Sahani	12	Nitin Sahani	12	Indal Kumar Yadav	12	Indal Kumar Yadav		
13	Runkesh Singh	13	Runa Kesh Singh	13	Pappu Kumar Singha	13	Pappu Kumar Singha		
14	Rakesh Sahani	14	Rakesh Sahani	14	Dhirendra Singha	14	Dhirendra Kumar Singha		
15	Birendra	15	Birendra Sahani	15	Laxminiya Kumari	15	Laxminiya Kumari Singh		
16	Sanjay Kumar	16	Sanjaya Sahani	16	Bijaya Kumari Paswan	16	Bijaya Kumari Paswan		
17	Nibha Kumar	17	Nima Kr. Sahani	17	Shushila Kumari Paswan	17	Shushila Kumari Paswan		
18	Arbinda	18	Arbindra Singh	18	Sharaswati Kumari Singha	18	Sharaswati Kumari Singha		
19	Lal	19	Lal Kumar Sahani	19	Lalita Kumar Yadav	19	Lalita Kumar Yadav		
20	Pramod	20	Pramod Singh	20	Ram Ratna Kamat	20	Ram Ratan Kamat		
21	Ganesh Sahani	21	Ganesh Sahani	21	Arati Yadava	21	Arati Kumari Yadava		
22	Kiran Kumari Sahani	22	Kiran Kr. Sahani	22	Rinku Saha	22	Rinku Kumari Saha		
23	Dipendra (5)	23	Dependra Sahani	23	Rambha Paswan	23	Rambha Kumari Paswan		
24	Enara Kumar (20)	24	Inra Kumari Singh	24	Ranjuk Paswan	24	Ranju Kumari Paswan		
25	Umesh Kumar Sahani	25	Umesh Kr. Sahani	25		25	-		
26	Santosh Kumar Sahani	26	Santosh Kr. Sahani	26		26			
27		27	Pramendra Sahani	27		27			
28		28		28		28			

List of the children in Mother Schools

List of the students who enrolled in the mother school

Dhadi Adha	mg arsha Higher Secor	ndary Sch	100l						
(FSP	_	idary ber	1001	Rastriya Lower Secondary School (FSP)					
SN	Name of the Children	Enrolled Grade	From SOP/FS P	SN	Name of the Children	Enrolled Grade	From SOP/FS P		
1	Laxman Mijar	6	FSP	1	Asmita Chepang	5	FSP		
2	Laxmi Shrestha	6	FSP	2	Durga Chepang	5	FSP		
3	Hira Biswakarma	6	FSP	3	Sirjana Chepang	5	FSP		
4	Rajan Nepali	6	FSP	4	Kamal Bdr Chepang	4	FSP		
5	Rajan Mijar	6	FSP	5	Vesh Bdr Chepang	4	FSP		
6	Sunita Nepali	6	FSP	6	Bhim Bdr Chepang	4	FSP		
7	Tanka Nepali	6	FSP	7	Ram Bdr. Chepang	4	FSP		
8	Bikram Lamsal	6	FSP	8	Pradeep Kumar Chepang	2	FSP		
9	Sangita Nepali	4	FSP	9	Raj Kumar Chepang	2	FSP		
10	Prakash Nepali	3	FSP	10	Khop Bdr. Chepang	2	FSP		
11	Ram Bdr. Mijar	3	FSP	11	Laxman Chepang	2	FSP		
12	Ram Saran BK	3	FSP	12	Ranjar Chepang	2	FSP		
13	Ram Bdr. BK	3	FSP	13	Suntauli Chepang	2	FSP		
14	Rita Mijar	3	FSP	14	Om Kumari Chepang	2	FSP		
	, , , , , , , , , , , , , , , , , , ,		- ~ -	15	Tej Bdr. Chepang	2	FSP		
Kalika Secondary School (SOP)				16	Krishna Bdr. Chepang	2	FSP		
1	Dipak Praja	4	SOP	17	Sujan Chepang	2	FSP		
2	Milan Puwali	4	SOP	18	Santa Bdr. Chepang	2	FSP		
3	Saraswati Praja	4	SOP	19	Asmita Chepang	2	FSP		
4	Shristi Praja	4	SOP	20	Gita Kumari Chepang	2	FSP		
5	Surya Praja	4	SOP	21	Arun Chepang	2	FSP		
6	Purostam Praja	4	SOP	_	ang Primary School (FS)	l .	1.01		
7	Roshan Ruwali	4	SOP		ing i iiiiai y benooi (i b	• /			
8	Suman Praja	4	SOP	1	Prakash Chepang	5	FSP		
9	Sumita Praja	4	SOP	2	Santi Maya Chepang	5	FSP		
10	Sojhana Chepang	4	SOP	3	Shant Maya	5	FSP		
11	Samjhana Gurung	4	SOP	4	Ujeli Chepang	5	FSP		
12	Raju Praja	4	SOP	5	Prem Bdr.	5	FSP		
13	Tank Shrestha	4	SOP	6	Sher Bdr.	5	FSP		
14	Binod Praja	4	SOP	7	Bel Bdr.	5	FSP		
15	Amrt Gurung	4	SOP	8	Indra Maya	5	FSP		
16	Utra Hari	4	SOP	9	Shree Krishna	5	FSP		
17	Budhhi Praja	4	SOP	10	Rinmaya	5	FSP		
18	Rajan Praja	4			Subba	5			
	Susila Praja		SOP	11	Krishna Bdr.	5	FSP		
19	Binita Chepang	4	SOP	12	Gyan Bdr.	5	FSP		
20	Pushta Gurung		SOP	13	Gyan Bui.] 3	FSP		
21		4	SOP						
22	Krishna Praja	4	SOP	-					
23	Ganga Praja	4	SOP						

					ndrodaya Secondary Sch	nool(FSP)	(this is
Rich	ok Primary School (S	OP)		noi in	ie tistea moiner schoot)		
1	Rita Bhujel	3	SOP	1	Subba Praja	6	FSP
2	Min Raj Sarki	3	SOP	2	Krishna Bdr. Praja	6	FSP
3	Pramod Sarki	3	SOP	3	Rim Maya Chepang	6	FSP
Rawa	aldanda Lower second	ary(this	is not the		Panchakanya M.V. (FS	SP+SOP)	
listed	mother school)			1	Purna Bdr. Chepang	6	FSP
1	Diwas Bhujel	4	SOP	1	Indra Bdr. Chepang	6	FSP
2	Geeta Ghale	3	SOP	2	Hari Maya Chepang	6	FSP
3	Dibas	3	SOP	4	Bishnu Maya Cepang	6	FSP
				5	Hemlal Chepang	6	FSP
				6	Raj Kumar	6	FSP
Bag	eswori Secondary Sch	ool (SC	P) (this				
	is not the listed mothe	r school)		7	Buddhiman Mijar	6	FSP
1	Suk Maya Chepang	4	SOP	8	Ram Krishna Chepang	5	FSP
2	Ram Bdr. Chepang	4	SOP	9	Sanu Bdr.	5	FSP
Kank	calni Primary School (SOP)		10	Surander	5	FSP
1	Asmita Tamang	1	SOP	11	Ramhari	5	FSP
2	Sharmila Tamang	1	SOP	12	Ram Bdr.	5	FSP
3	Malati Subedi	2	SOP	13	Buddhilal	5	FSP
4	Sita Chepang	2	SOP	14	Santa Bdr.	3	FSP
5	Sunita Chepang	2	SOP	15	Chani Maya Chepang	3	FSP
6	Ram Bdr. Chepang	2	SOP	16	Krishna Kumari	3	FSP
7	Indra Bdr. Tamang	2	SOP	17	Bimala	3	FSP
8	Chandra Bdr. Tamang	2	SOP	18	Rajendra Bdr.	3	FSP
9	Santi Maya Tamang	2	SOP	19	Krishna Maya	3	FSP
10	Sanju Maya Tamang	2	SOP	20	Dal Bdr.	4	FSP
11	Sanju Maya Tamang	2	SOP	21	Gopilal Pariyar	4	SOP
12	Ramesh Chepang	4	SOP	22	Krishna Ale	4	SOP
13	Sumitra Chepang	4	SOP	23	Asmita Pulami	4	SOP
14	Kamala Bhujel	4	SOP	24	Prakash Thapa	4	SOP
15	Ramesh Chepang	4	SOP	25	Nabin Ale	3	SOP
16	Phul Maya Tamang	4	SOP	26	Laxmi Ale	3	SOP
17	Santosh Tamang	4	SOP	27	Astha Ale	3	SOP
18	Tek Bdr. Tamag	4	SOP	28	Nirmala Pariyar	3	SOP
19	Sinha Ram Tamang	4	SOP	29	Manoj	3	SOP
		<u> </u>	501	30	Tika Bdr.	3	SOP
				31	Sarmila Pariyar	3	SOP
Go	irang Lower Secondar	v Schoo	ol (SOP)	32	Asmita Pariyar	3	SOP
1	Samche Chepang	4	SOP	33	Asmita	3	SOP
2	Hasti Chepang	4	SOP	34	Manish	3	SOP
3	Chandra Lal	4	SOP	35	Ganga	3	SOP
<u>3</u> 4	Binod Chepang	4	SOP	36	Kopila	3	SOP
5	Man Kumari	4	SOP	37	Prahlad	3	SOP
6	Kabiraj	4	SOP	38	Januka	3	SOP
7	Rita	4	SOP	39	Sunil	3	SOP
8	Baburam	4	SOP	40	Suchana	3	SOP
0	Thaku	4	SOP	41	Kiran	3	SOP

10	Santa	4	SOP	42	Sushil Pulami	3	SOP
11	Bimala	4	SOP	43	Minaka Ale	3	SOP
12	Anita	4	SOP	44	Asmita Baral	3	SOP
13	Samita	4	SOP			•	
14	Basan	4	SOP				
15	SanoKanchhi	4	SOP				
16	Gam Bdr.	4	SOP				
17	Milan Praja	3	SOP				
18	Sarkina Praja	3	SOP				
19	Bimala Bdr.	3	SOP				
20	Fultin	3	SOP				
21	Janu Maya	3	SOP				
22	Sita Praja	3	SOP				
23	Manju Gurung	3	SOP				
24	Maiti Praja	3	SOP				
25	Sun Maya	3	SOP				
			S	iraha			
JS So	chool (SOP)			Janat	a Higher Secondary School ((SOP)	
1	Shiba Kumar Ram	4	SOP	1	Bijaya Kumari Paswan	4	SOP
2	Renu Kumari Ram	4	SOP	2	Jaya Prakash Paswan	4	SOP
3	Anendra Kumar Ram	4	SOP	3	Pinki Kumari Paswan	4	SOP
4	Laxmi Kumari Ram	4	SOP	4	Rinki Kumari Saha	4	SOP
5	Ganapat Ram	4	SOP	5	Sippi Kumari Paswan	4	SOP
6	Tara Kumari Ram	4	SOP	6	Indal Kumar Yadav	4	SOP
7	Binita Kumari Ram	4	SOP	7	Arati Kumari	4	SOP
8	Shankar Kumar Ram	4	SOP	8	Laxminiya Kumari	4	SOP
9	Apendra Kumar Ram	4	SOP	9	Pappu Kumar	4	SOP
10	Punita Kumari Ram	4	SOP	10	Saraswati Singh	4	SOP
11	Arun Kumar Ram	4	SOP	11	Amsha Kumari Paswan	4	SOP
12	Sikindar Kumar Ram	4	SOP	12	Lalita Kumari Paswan	4	SOP
13	Anita Kumari Ram	4	SOP	13	Rambha Kumari Paswan	4	SOP
14	Ramotar Ram	4	SOP	14	Renu Kumari Paswan	4	SOP
15	Mohan Kumar Ram	4	SOP	15	Rina Kumari Kaul	4	SOP
16	Babita Kumari	4	SOP				
17	Santosh Kumar Ram A	4	SOP	Shre	e Primary School (SO	<u>P</u>)	
18	Leela Kumari Ram	4	SOP	1	Jageswor Kumar Yadav	4	SOP
19	Santosh Kumari Ram B	4	SOP	2	Ram Sewak Ram	4	SOP
20	Mukesh Kumar Ram	4	SOP	3	Kabita Kumari Yadav	4	SOP
Janat	ta Secondary School	(FSP)		Shre	e Sur Ni. Ma. Vi (FSP)		
1	Madhab Kumar Yadav	6	FSP	1	Deependra Kr. Sahani	6	FSP
2	Kisun Dev Yadav	6	FSP	2	Santosh Sahani	6	FSP
3	Umesh Yadav	6	FSP	3	Rakesh Sahani	6	FSP
4	Anita Kumari Yadav, A	6	FSP	4	Pramendra Sahani	6	FSP
5	Anita Kumari Yadav, B	6	FSP	5	Umesh Kr. Sahani	6	FSP
6	Ranjit Kumar Yadav	6	FSP	6	Arbindra Kumar Sahani	6	FSP
7	Sumitra Kumari Yadav	6	FSP	7	America Kumari Sahani	6	FSP
8	Phul Kumari Yadav	6	FSP	8	Lala Kumar Sahani	6	FSP
9	Leela Kumari Yadav	6	FSP	9	Dharmabir Sahani	6	FSP
10	Ambika Kumari Yadav	6	FSP	10	Runakesh Singh	6	FSP

11	Binita Kumari Yadav	6	FSP	11	Eklas Kumari Yadav	5	FSP
12	Saraswati Kumari Yadav	6	FSP	12	Phulwa Kumari Mandal	5	FSP
13	Kabi kumari Yadav	6	FSP	13	Bibha Kumari Mandal	5	FSP
14	Suresh Kumar Yadav	6	FSP	14	Sunita Kumari Mandal	5	FSP
15	America Kumari Yadav	6	FSP	15	Prathas Kumari Mandal	5	FSP
Shre	e PS, Pipalchwok (SOI	(this i	s not a	16	Tinku Kumari Mandal	5	FSP
listed	l motehr school)						
1	Sela Kumari Ram	3	SOP				
2	Sunita Kumari Ram	3	SOP				
3	Babita Kumari Mandal	4	SOP				
4	Rabin Kumari Yadav	4	SOP				
5	Usha Kumari Yadav	4	SOP				
6	Sanjita Kumari Yadav	4	SOP				
7	Shib Kumar Yadav	4	SOP				
8	Ram Prasad Yadav	4	SOP				